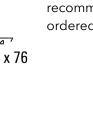
we-ef

Wall luminaires recessed

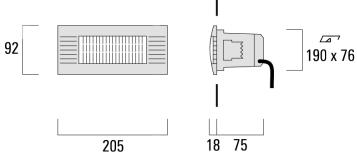


Description

IP55, Class I. IK10. Marine-grade, die-cast aluminium alloy. 5CE superior corrosion protection including PCS hardware. Silicone rubber gasket. Polycarbonate main lens. Two cable entries.



A pre-installation blockout is available and recommended for mounting in concrete walls. To be ordered separately.





Wall luminaires recessed

Specifications Material description

Body Marine-grade, die-cast aluminium alloy

Lens Polycarbonate

Colours RAL9004 Signal black

RAL9006 White aluminium
RAL9007 Grey aluminium
RAL7016 Anthracite grey

RAL9016 Traffic white

Gasket Silicone rubber gasket

Fasteners PCS Polymer Coated Stainless Steel Hardware

Ingress protection IP55
Impact resistance IK10
Corrosion resistance 5CE

Electrical description

Power supply 220-240V / 50-60 Hz

Driver / Ballast Integral EC electronic converter

Additional information

Lifetime LED >60,000 h Ta 25°(L70/B10)
Control gear >50,000 h Ta 25°

we-ef

Wall luminaires recessed

Options

Light distribution Colour temperature Nominal Watt

we-ef

Wall luminaires recessed

Configurations

Light distribution	Part ID	Light source	Rated	Rated input	CRI	Weight (kg)
			lumens	power		

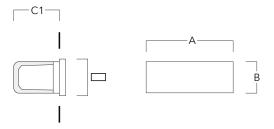


Wall luminaires recessed

Mounting Accessories

Installation blockout

Description	Part ID	Α	В	C1	С					
Installation blockout BST20-I	133-0075	222	109	105	105					



Installation blockout BST20-II 133-0077 222 109 115 115

