

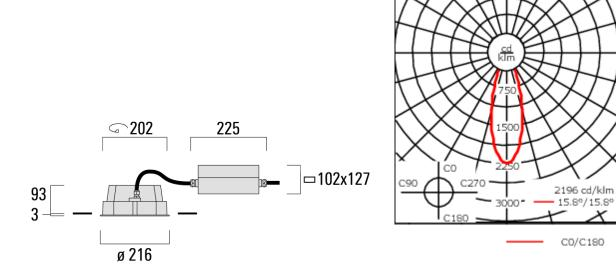
Description

IP66, Class I. IK07. Marine-grade, die-cast aluminium alloy. 5CE superior corrosion protection + primer including PCS hardware. Silicone CCG® gasket. Safety glass lens. Two cable entries. Integral EC electronic converter in thermally separated compartment. CAD-optimised optics for superior illumination and glare control. OLC® One LED Concept. Factory installed LED circuit board. The luminaire is factory- sealed and does not need to be opened during the installation.

A pre-installation blockout, proud or flush, is available and recommended for mounting in concrete ceilings. To be ordered separately.

2700 K option available on request.

Weight	4.00 kg
Light distribution	symmetric, medium beam [M]
Light source	LED-24/48W / 700 mA - 3000 K
CRI	80
Power supply	EC
LEDs	24
Rated input power	54 W
Nominal Lumen (lm)	
LED Lumen	290
Total Lumen	6960
Тј	85
Rated lumens (lm)	
LED Lumen	252
Total Lumen	6047.2
Та	25



Specifications Material description

Body	Marine-grade die-cast aluminium alloy
Lens	Safety glass lens
Colours	RAL9004 Signal black
	RAL9006 White aluminium
	RAL9007 Grey aluminium
	RAL9016 Traffic white
Gasket	Silicone CCG [®] Controlled Compression Gasket
Fasteners	PCS Polymer Coated Stainless Steel Hardware (unpainted)
Ingress protection	IP66
Impact resistance	IK07
Corrosion resistance	5CE+Primer

Electrical description

Power supply	230V / 50 Hz
Driver / Ballast	Integral EC electronic converter in thermally-separated compartment

134-1752 DOC140 LED



Additional information

Lifetime	Ta=40° L90B10 > 90000h
Warranty	The product is supplied with 10-year warranty. Please refer to the LED Warranty Statement located on www.we-ef.com for further details.

134-1752 DOC140 LED

we-ef

Control

DALI interface

Description	Part ID	С		
DALI interface	430-0013	90		

134-1752

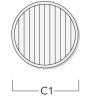
DOC140 LED

we-ef

Optical Accessories

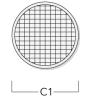
Linear spread lens

Description	Part ID	C1
IO-180-DOC140-LED	134-1760	160



Surface wash lens

Description	Part ID	C1
IO-360-DOC140-LED	134-1762	160



134-1752

DOC140 LED



Wallwash lens

Description	Part ID	C1
IO-20-WW-DOC140-LED	134-1761	160



134-1752

DOC140 LED



Mounting Accessories

Installation blockout, proud

Description	Part ID	А	В	C1	D1
BDO14-I	134-1763	443	324	192	216
		В			
-		C1			

Installation blockout, flush with shadow line

Description	Part ID	А	В	C1	D1	D2
BDO14-III	134-1764	443	324	192	216	267
		В				
	Α					
		C1				
	D1					
	D2					