#### DOC140 LED





#### **Description**

IP66, Class I. IK07. Marine-grade, die-cast aluminium alloy. 5CE superior corrosion protection + primer including PCS hardware. Silicone CCG® gasket. Safety glass lens. Two cable entries. Integral EC electronic converter in thermally separated compartment. CAD-optimised optics for superior illumination and glare control. OLC® One LED Concept. Factory installed LED circuit board. The luminaire is factory- sealed and does not need to be opened during the installation.

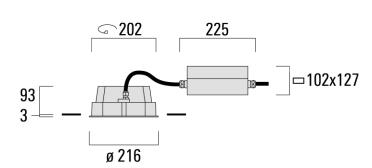
A pre-installation blockout, proud or flush, is available and recommended for mounting in concrete ceilings. To be ordered separately.

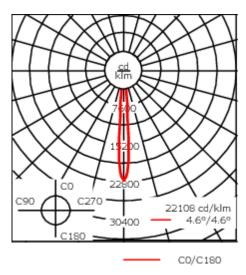
2700 K option available on request.

Weight	4.00 kg
Light distribution	symmetric, very narrow beam, sharp cut-off [EES]
Light source	LED-24/48W / 700 mA - 3000 K
CRI	80
Power supply	EC
LEDs	24
Rated input power	54 W
Nominal Lumen (lm)	
LED Lumen	290
Total Lumen	6960
Tj	85
Rated lumens (lm)	
LED Lumen	268.4
Total Lumen	6442.7
Та	25

#### **DOC140 LED**







# **Specifications Material description**

Body Marine-grade die-cast aluminium alloy

Lens Safety glass lens

Colours RAL9004 Signal black

RAL9006 White aluminium
RAL9007 Grey aluminium

RAL9016 Traffic white

Gasket Silicone CCG® Controlled Compression Gasket

Fasteners PCS Polymer Coated Stainless Steel Hardware (unpainted)

Ingress protection IP66
Impact resistance IK07

Corrosion resistance 5CE+Primer

#### **Electrical description**

Power supply 230V / 50 Hz

Driver / Ballast Integral EC electronic converter in thermally-separated compartment

#### **WE-EF LIGHTING Pty Ltd**

#### **DOC140 LED**



## **Additional information**

Lifetime	Ta=40° L90B10 > 90000h
Warranty	The product is supplied with 10-year warranty. Please refer to the LED Warranty Statement located on www.we-ef.com for further details.

#### **DOC140 LED**



## **Control**

#### **DALI** interface

#### **DOC140 LED**



# **Optical Accessories**

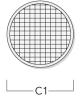
# **Linear spread lens**

Description	Part ID	C1	
IO-180-DOC140-LED	134-1760	160	



## **Surface wash lens**

Description		C1
10-360-DOC140-LEI	-DOC140-LED 134-1762	160



#### **DOC140 LED**



#### Wallwash lens

Description	Part ID	C1
IO-20-WW-DOC140-LED	134-1761	160




#### DOC140 LED

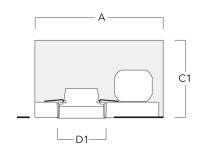


# **Mounting Accessories**

# Installation blockout, proud

Description	Part ID	А	В	C1	D1
BDO14-I	134-1763	443	324	192	216





# Installation blockout, flush with shadow line

Description	Part ID	Α	В	C1	D1	D2
BDO14-III	134-1764	443	324	192	216	267



