DOC140 LED





Description

IP66, Class I. Class II on request. IK07. Marine-grade, diecast aluminium alloy. 5CE superior corrosion protection including PCS hardware. Silicone CCG® gasket. Safety glass lens. Two cable entries. Integral EC electronic converter in thermally separated compartment. CAD-optimised optics for superior illumination and glare control. OLC®One LED Concept. Factory installed LED circuit board. The luminaire is factory-sealed and does not need to be opened during the installation.

Optional 2200 K version available. To be specified at time of ordering.

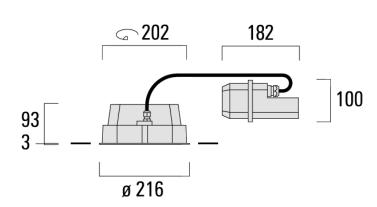
Suitable for mounting up to max. 40 mm ceiling thickness. A pre-installation blockout, proud or flush, is available and recommended for mounting in concrete ceilings. To be ordered separately.

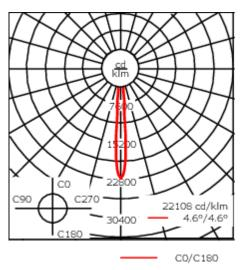
The luminaire is not suitable for chlorine containing environments e.g. swimming pool. Special version suitable for chlorine containing environments, on request. Must be specified at time of ordering.

<u>Weight</u>	4.00 kg
Light distribution	symmetric, very narrow beam,
	sharp cut-off [EES]
Light source	LED-24/48W / 700 mA - 4000 K
CRI	80
Power supply	EC
LEDs	24
Rated input power	54 W
Nominal Lumen (lm)	
LED Lumen	310
Total Lumen	7440
Tj	85
Rated lumens (lm)	
LED Lumen	287
Total Lumen	6887
Та	25

DOC140 LED







Specifications

Material description

Body Marine-grade, die-cast aluminium alloy

Lens Safety glass lens

Colours RAL9004 Signal black

RAL9006 White aluminium

RAL9007 Grey aluminium

RAL7016 Anthracite grey

RAL9016 Traffic white

Gasket Silicone CCG® Controlled Compression Gasket

Fasteners PCS Polymer Coated Stainless Steel Hardware

Ingress protection IP66
Impact resistance IK07
Corrosion resistance 5CE

WE-EF LEUCHTEN GmbH

DOC140 LED



Electrical description

Power supply 220-240V / 50-60 Hz

Driver / Ballast Standard. Optional DALI version available. To be specified at time of ordering.

Surge protection 6/6 kV

Additional information

Lifetime $Ta=25^{\circ} L90B10 > 90000h$

Energy efficiency class C-D (Light source)

DOC140 LED



Control

DALI interface

Description	Part ID	С
DALI interface	430-0013	90

DOC140 LED



Optical Accessories

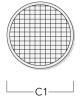
Linear spread lens

Description	Part ID	C1	
IO-180-DOC140-LED	134-1760	160	



Flood lens

Description		C1
10-360-DOC140-LEI	-DOC140-LED 134-1762	160



DOC140 LED



Wallwash lens

Description	Part ID	C1
IO-20-WW-DOC140-LED	134-1761	160




DOC140 LED

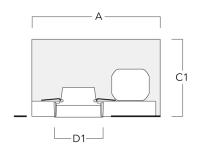


Mounting Accessories

Installation blockout, proud

Description	Part ID	А	В	C1	D1
BDO14-I	134-1763	443	324	192	216





Installation blockout, flush with shadow line

Description	Part ID	Α	В	C1	D1	D2
BDO14-III	134-1764	443	324	192	216	267



