

we-ef



#### Description

IP66, Class I. IK07. Marine-grade, die-cast aluminium alloy. 5CE superior corrosion protection + primer including PCS hardware. Silicone CCG® gasket. Safety glass lens. Two cable entries. Integral EC electronic converter in thermally separated compartment. CAD-optimised optics for superior illumination and glare control. OLC® One LED Concept. Factory installed LED circuit board. The luminaire is factory- sealed and does not need to be opened during the installation.

A pre-installation blockout, proud or flush, is available and recommended for mounting in concrete ceilings. To be ordered separately.

2700 K option available on request.

Weight	4.00 kg			
Light distribution	wallwash [A20]			
Light source	LED-24/48W / 700 mA - 3000 K			
CRI	80			
Power supply	EC			
LEDs	24			
Rated input power	54 W			
Nominal Lumen (lm)				
LED Lumen	290			
Total Lumen	6960			
Tj	85			
Rated lumens (lm)				
LED Lumen	202.2			
Total Lumen	4851.9			
Та	25			

## 134-1752+134-1761

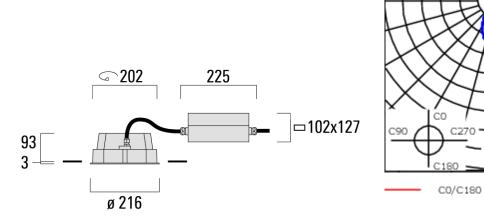
#### DOC140 LED

ê

200

787 cd/klm 15.3º/16.2º 34.7º/34.7º

C90/C270

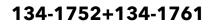


### Specifications Material description

Body	Marine-grade die-cast aluminium alloy					
Lens	Safety glass lens					
Colours	RAL9004 Signal black					
	RAL9006 White aluminium					
	RAL9007 Grey aluminium					
	RAL9016 Traffic white					
Gasket	Silicone CCG <sup>®</sup> Controlled Compression Gasket					
Fasteners	PCS Polymer Coated Stainless Steel Hardware (unpainted)					
Ingress protection	IP66					
Impact resistance	IK07					
Corrosion resistance	5CE+Primer					

### **Electrical description**

Power supply	230V / 50 Hz
Driver / Ballast	Integral EC electronic converter in thermally-separated compartment



DOC140 LED



#### **Additional information**

Lifetime	Ta=40° L90B10 > 90000h
Warranty	The product is supplied with 10-year warranty. Please refer to the LED Warranty Statement located on www.we-ef.com for further details.



#### DOC140 LED



### Control

### **DALI** interface

Description	Part ID	C
DALI interface	430-0013	90

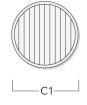
134-1752+134-1761

DOC140 LED

### **Optical Accessories**

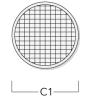
### Linear spread lens

Description	Part ID	C1
IO-180-DOC140-LED	134-1760	160

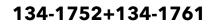


### Surface wash lens

Description	Part ID C1
360-DOC140-LED	134-1762 160



we-ef



#### DOC140 LED



#### Wallwash lens



134-1752+134-1761

DOC140 LED

# we-ef

#### **Mounting Accessories**

### Installation blockout, proud

Description	Part ID	А	В	C1	D1
BDO14-I	134-1763	443	324	192	216
		B			
_		C1			
_					

### Installation blockout, flush with shadow line

Description	Part ID	) A	В	C1	D1	D2
BDO14-III	134-1	764 443	324	192	216	6 267
		В				
	A —					
		C1				
	D1					
	D2					