

Description

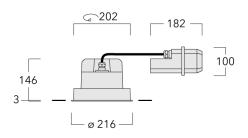
IP66, Class I. IK07. Marine-grade, die-cast aluminium alloy. 5CE superior corrosion protection including PCS hardware. Silicone CCG[®] Controlled Compression Gasket. Safety glass lens. Two cable entries.

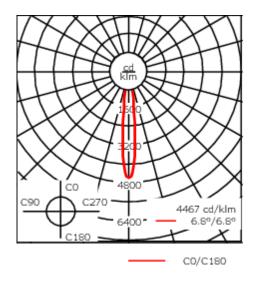
Integral EC electronic converter in thermally separated compartment. Darklight anodised aluminium reflector for superior illumination and glare control. Factory-installed LED circuit board. The luminaire is factory- sealed and does not need to be opened during the installation.

Pre-installation blockout, proud or flush, is available and recommended for mounting in concrete ceilings. To be ordered separately.

A maximum of one internal optical accessory.

Weight	2.8 kg
Light distribution	symmetric, narrow beam [E]
Light source	LED-FT-24W / 700 mA - 3000 K
CRI	80
Power supply	EC
LEDs	1
Rated input power	27 W
Rated lumens (lm)	
LED Lumen	1290.2
Total Lumen	1290.2
Та	25
Nominal Lumen (lm)	
LED Lumen	4340
Total Lumen	4340
Тс	25





Specifications Material description

Body	Marine-grade, die-cast aluminium alloy
Lens	Safety glass lens
Colours	RAL9004 Signal black RAL9007 Grey aluminium
	RAL7016 Anthracite grey
	RAL9016 Traffic white
Gasket	Silicone CCG [®] Controlled Compression Gasket
Fasteners	PCS Polymer Coated Stainless Steel Hardware
Ingress protection	IP66
Impact resistance	IK07
Corrosion resistance	5CE

Electrical description

Power supply	220-240V / 50-60 Hz
Driver / Ballast	Integral EC electronic converter, thermally separated
Power factor	> 0.9

Additional information

Lifetime Ta=25° L70B50 > 50000h

134-1802 DOC140-FT LED

Control

DALI interface

Description	Part ID	C
DALI interface	430-0013	90

DOC140-FT LED

we-ef

Mounting Accessories

Installation blockout, proud

Description	Part ID	А	В	C1	D1
Installation blockout BDO14-I	134-1763	443	324	192	216
		В			
		C1			
)1—J				

Installation blockout, flush with shadow line

Description	Part ID	А	В	C1	D1	D2
Installation blockout BDO14-III	134-1764	443	324	192	216	267
		В				
[—— A ———					
		C1				
	- D1					

134-1802

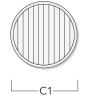
DOC140-FT LED

we-ef

Optical Accessories

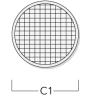
Linear spread lens

Description	Part ID	C1
IO-180-DOC140-LED-FT	134-1816	171



Flood lens

escription Pa	ID C1
-360-DOC140-LED-FT 13	-1818 171



134-1802

DOC140-FT LED



Wallwash lens

