we-ef

VLS420 LED



Description

IP66. Class I. IK07. Marine-grade, die-cast aluminum alloy. 5CE superior corrosion protection including PCS hardware. Silicone CCG® Controlled Compression Gasket. Safety glass lens. Two cable entries. CAD-optimized optics for superior illumination and glare control. Integral driver. OLC® One LED Concept. Factory-installed LED circuit board. 0-10V Dimming comes standard with luminaire.

Specify product with 7 Digit product code - Finish Color. Accessories, such as mounting, optical, and electrical, must be specified separately.

Example: XXX-XXXX-9004 (Black)

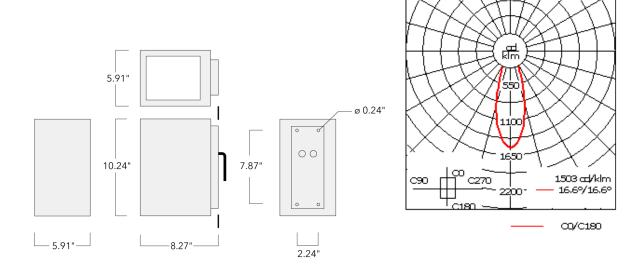
+ XXX-XXXX (Accessory 1)

For DarkSky compliant configurations of this product, please find the spec sheet and DarkSky certificate in the library.

Weight	10.80 lb					
Light distribution	symmetric, medium beam [M]					
Light source	LED-6/18W / 1050 mA - 4000 K					
CRI	80					
Power supply	electronic gear					
BUG	B2 U0 G0					
LEDs	6					
Rated input power	21 W					
Nominal Lumen (lm)						
LED Lumen	450					
Total Lumen	2700					
Tj	85					
Delivered lumens (lm)						
LED Lumen	303.3					
Total Lumen	1820					
Та	25					

VLS420 LED





Specifications Material description

Body	Marine-grade, die-cast aluminium alloy					
Lens	Safety glass lens					
Colors	RAL9004 Black					
	RAL9007 Grey Metallic					
	RAL9016 White					
	RAL8019 Dark Bronze					
Gasket	Silicone rubber gasket					

PCS hardware **Fasteners**

IP66 Ingress protection Impact resistance IK07 5CE Corrosion resistance

Electrical description

Power supply	Integral [ECG] electronic driver 120V-277V. 0-10V dimmable, to be specified with order.
Driver / Ballast	Standard. Optional DALI version available. To be specified at time of ordering.

Additional information

Lifetime	Ta=25°/40° L90B10 > 90000h
BUG Rating	Please see individual Spec Sheets for classification of Backlight, Uplight and Glare.
Listings	ETL listed. Suitable for wet locations.

WE-EF LIGHTING USA, LLC

131-0211

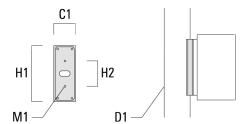
VLS420 LED



Mounting Accessories

Column fitter

Description	Part ID	C1	D1	H1	H2	M1	Weight (lb)
CF-410/420	131-9140	3.27	≥ 5.51	8.66	3.94	0.24	1.32



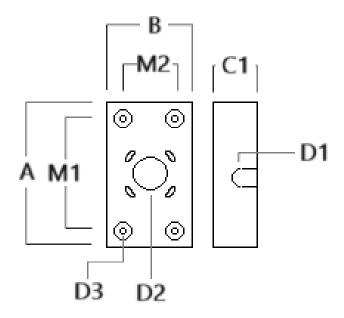
131-0211

VLS420 LED

we-ef

Surface Collar

Description	Part ID	Α	В	C1	D1	D2	D3	M1	M2
VLS/SLS Surface Collar	131-6004	8.66	3.66	1.75	ø1	ø1.5	Ø0.38	6	2



131-0211

VLS420 LED



Electrical Accessories

Emergency Lighting Package

Description	Part ID	Additional information
_LS420/430 LED Emergency Lighting	131-6900	Emergency battery backup operating for a minimum 90 minutes when power is lost.
Package		