#### FLC141 LED - Wall bracket





#### **Description**

IP66, Class I. IK07. Marine-grade, all-aluminium construction. 5CE superior corrosion protection + primer including PCS hardware. Safety glass lens. Silicone CCG® Controlled Compression Gasket. Luminaire is factory-sealed and does not need to be opened during installation. Integral EC electronic converter in thermally-separated compartment. Advanced thermal management protects LEDs while optimising lumens output. CAD-optimised optics for superior illumination and glare control. OLC® One LED Concept. Two cable entries.

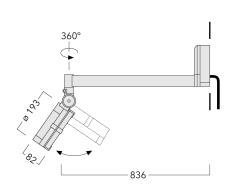
Knuckle permits 350° horizontal and 180° vertical aiming of optics.

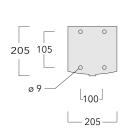
2700 K option available on request.

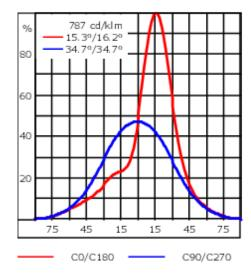
Weight	5.80 kg		
Light distribution	wallwash		
Light source	LED-24/48W / 700 mA - 2700 K		
CRI	80		
Power supply	EC		
LEDs	24		
Rated input power	54 W		
Nominal Lumen (Im)			
LED Lumen	270		
Total Lumen	6480		
Tj	85		
Rated lumens (lm)			
LED Lumen	188.2		
Total Lumen	4517.3		
Та	25		

#### FLC141 LED - Wall bracket









# **Specifications Material description**

Body Marine-grade, die-cast aluminium alloy

Lens Safety glass lens

Colours RAL9004 Signal black

RAL9006 White aluminium
RAL9007 Grey aluminium

Gasket Silicone CCG® Controlled Compression Gasket

Fasteners PCS Polymer Coated Stainless Steel Hardware (unpainted)

Ingress protection IP66
Impact resistance IK07

Corrosion resistance 5CE+Primer

## **Electrical description**

Power supply 230V / 50 Hz

Driver / Ballast Integral EC electronic converter in thermally-separated compartment

#### Additional information

Lifetime	Ta=40° L90B10 > 90000h
Warranty	The product is supplied with 10-year warranty. Please refer to the LED Warranty Statement
	located on www.we-ef.com for further details.

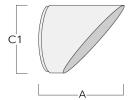


### FLC141 LED - Wall bracket

## **Optical Accessories**

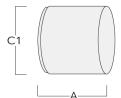
## **Glare shield**

Description	Part ID	А	C1
Glare shield ES	146-0229	120	145



#### **Snoot**

Description	Part ID A	C1
Snoot ET	146-0398 120	145





### FLC141 LED - Wall bracket

## **Linear spread lens**

Description	Part ID	C1
IO-180-FLC141-LED	146-0439	145



## **Surface wash lens**

Description	Part ID	C1
10-360-FLC141-LED	146-9950	145

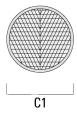




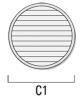
### FLC141 LED - Wall bracket

### Wallwash lens

Description	Part ID	C1
IO-20-WW-FLC141-LED	146-0646	145



## **Linear louvre**

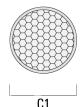




### FLC141 LED - Wall bracket

## **Honeycomb louvre**

Description	Part ID	C1	
IW-FLC141-LED	146-0626	145	



### FLC141 LED - Wall bracket



## **Control**

### **DALI** interface

Description	Part ID	Additional information
DALI interface 430-0013	430-0013	DALI variant. The luminaire is equipped with a DT6 Dali driver (Dali 2.0).
		Dali 2.0
		-Application controllers and Input devices defined
		-Single-masters and multi-masters allowed
		-Event priorities defined
		-Separate addressing & grouping from control gear
		Note: Mixing Dali 1 and Dali 2.0 drivers can cause problems because the addressing and the command scope has changed!