# **ZFT440 LED**

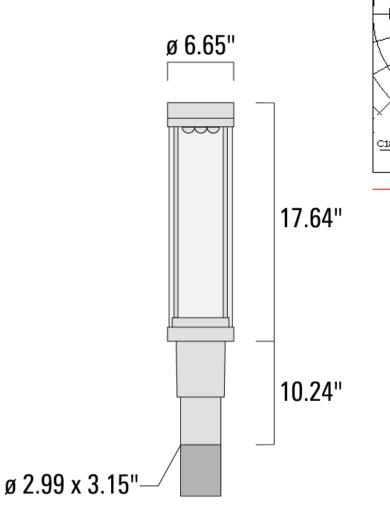
# we-ef

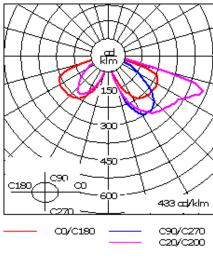


#### Description

IP66. Post top luminaire with shielded light source and canopy highlight feature.

Weight	13.00 lb
Light distribution	[S65] Type III Medium
Light source	LED-9/27W / 1050 mA - 2700 K
CRI	80
Power supply	electronic gear
LEDs	9
Rated input power	30 W
Nominal Lumen (lm)	
LED Lumen	410
Total Lumen	3690
Tj	85
Delivered lumens (lm)	
LED Lumen	346.4
Total Lumen	3117.4
Та	25





#### 115-1617

#### **ZFT440 LED**



# Specifications Material description

Body Marine-grade die-cast aluminium alloy

Lens Clear polycarbonate lens

Colors RAL9004 Black

RAL9007 Grey Metallic

RAL9016 White

RAL8019 Dark Bronze

Gasket Silicone rubber gasket

Fasteners PCS Polymer Coated Stainless Steel hardware

Ingress protection IP66
Impact resistance IK09
Corrosion resistance 5CE

Windage 0.133 m<sup>2</sup>

## **Electrical description**

Power supply Integral [ECG] LED driver in 120 or 277 volt.

Driver / Ballast Integral EC electronic converter

Power factor > 0.9

### **Additional information**

Lifetime  $Ta=25^{\circ}/40^{\circ} L90B10 > 90000h$ 

Listings Contact WE-EF USA for ETL/UL certification status.

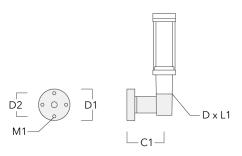
## **ZFT440 LED**



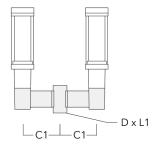
# **Mounting Accessories**

# Wall and pole brackets RZ

Description	Part ID	C1	D1	D2	D × L1	M1	Weight (lb)
RZO-400 Wall bracket, single	115-1324	10.90"	9.1"	7.67"	3" x 3"	0.47"	7.72 lbs



RZ2-400 Pole bracket, double	115-1323	10 14"	2" <sub>v</sub> 2"	10.8 lbs
KZZ-400 Pole bracket, double	113-1323	10.16"	3 X 3	10.8108



#### **WE-EF LIGHTING USA, LLC**