KTY234 LED I



Description

IP66. Class I. IK10. Marine-grade, all aluminum construction. 5CE superior corrosion protection including PCS hardware. Silicone CCG® Controlled Compression Gasket. Polycarbonate lens. CAD-optimized indirect optics for superior illumination and glare control. Integral driver in thermally separated compartment. Factory-installed LED circuit board. 0-10V Dimming comes standard with luminaire.

Luminaire spacing up to 35 ft; ideal for pathway lighting applications.

Specify product with 7 Digit product code - Finish Color. Accessories, such as mounting, optical, and electrical, must be specified separately.

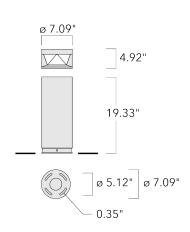
Example: XXX-XXXX-9004 (Black)

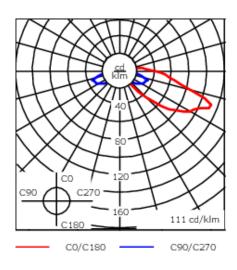
+ XXX-XXXX (Accessory 1)

Weight 14.74 lb Light distribution asymmetric, forward-throw, one sided Light source LED-6/18W / 1050 mA - 3000 K CRI 80 Power supply electronic gear LEDs 6
sided Light source LED-6/18W / 1050 mA - 3000 K CRI 80 Power supply electronic gear
CRI 80 Power supply electronic gear
Power supply electronic gear
LEDs 6
Rated input power 21 W
Nominal Lumen (lm)
LED Lumen 430
Total Lumen 2580
_Tj 85
Delivered lumens (lm)
LED Lumen 75.1
Total Lumen 450.4
Ta 25

KTY234 LED I







Specifications

Material description

Body Marine-grade all-aluminum construction

Lens Polycarbonate

Colors

RAL9004 Black

RAL9007 Grey Metallic

RAL9016 White

RAL8019 Dark Bronze

Gasket Silicone CCG® Controlled Compression Gasket

Fasteners PCS Polymer Coated Stainless Steel Hardware

Ingress protection IP66
Impact resistance IK10
Corrosion resistance 5CE

Electrical description

Power supply Integral [ECG] electronic driver 120V-277V. 0-10V dimmable, to be specified with order.

Driver / Ballast Integral EC electronic converter
Surge protection Integral 10kV Surge Protector

WE-EF LIGHTING USA, LLC



KTY234 LED I

Additional information

Liletime 1a=25 /40 L90b10 > 900001	Lifetime	$Ta=25^{\circ}/40^{\circ} L90B10 > 90000h$
------------------------------------	----------	--

Lead Time This is a new product release and may have an extended lead time.

BUG Rating Please see individual Spec Sheets for classification of Backlight, Uplight and Glare.

Listings ETL, UL-1598, CSA-C22.2#250.0. Suitable for Wet Locations.

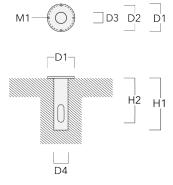


KTY234 LED I

Mounting Accessories

Planted root

Description	Part ID	D1	D2	D3	D4	H1	H2	M1	Weight (lb)
Planted root ESV4	300-0461	5.71	5.12	4.01	4.25	15.75	13.78	.31	15.50



Security Bollard Kits

Description	Part ID	Additional information
SC40 KTY234 Security Bollard Kit	117-6010	Modification for SC40 Impact Rating; Small Car (2,430 lbs) at 40 MPH; With Impact modifications, height is 39.37"
PU40 KTY234 Security Bollard Kit	117-6011	Modification for PU40 Impact Rating; Pickup Truck (5,070 lbs) at 40 MPH; With Impact modifications, height is 39.37"



KTY234 LED I

Optical Accessories

Light shield

Description	Part ID	H1	Weight (lb)
LS180 KTY (factory installed)	114-9185	2.59	0.04

