### **ZAT470-FT LED**





## Description

IP66, Class I. IK08. Marine-grade, die-cast aluminium alloy. 5CE superior corrosion protection including PCS hardware. PMMA main lens. Silicone CCG® Controlled Compression Gasket. Luminaire is factory-sealed and does not need to be opened during installation.

Integral electronic converter with DALI interface in thermally separated compartment. CAD-optimised indirect optics for superior illumination and glare control. Factory installed LED circuit board.

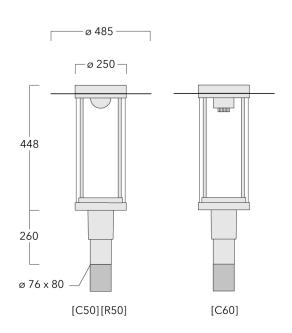
Including 0.5 m cable with a cable connector.

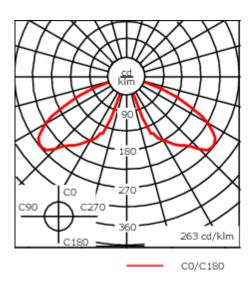
Weight	9.90 kg			
Light distribution	controlled symmetric distribution [C50]			
Light source	LED-FT-37W / 700 mA - 3000 K			
CRI	80			
Power supply	EC			
BUG	B2 U2 G1			
LEDs	1			
Rated input power	42 W			
Rated lumens (lm)				
LED Lumen	5177.1			
Total Lumen	5177.1			
Та	25			
Nominal Lumen (lm)				
LED Lumen	6330			
Total Lumen	6330			
Tc	25			

#### 115-1758

### **ZAT470-FT LED**







# **Specifications Material description**

Body Marine-grade, die-cast aluminium alloy

Lens PMMA

Colours RAL9004 Signal black

RAL9007 Grey aluminium

RAL7016 Anthracite grey

RAL9016 Traffic white

Gasket Silicone CCG® Controlled Compression Gasket

Fasteners PCS Polymer Coated Stainless Steel Hardware

Ingress protection IP66
Impact resistance IK08
Corrosion resistance 5CE

Windage 0.205 m<sup>2</sup>

## **Electrical description**

Driver / Ballast Integral electronic converter with DALI interface in thermally separated compartment

Power factor > 0.9

## **Additional information**

Lifetime Ta=25° L70B50 > 50000h

BUG Rating Please see individual Spec Sheets for classification of Backlight, Uplight and Glare

#### WE-EF LIGHTING (Thailand) Co., Ltd.

## 115-1758

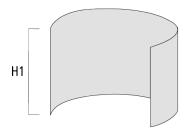
## **ZAT470-FT LED**



# **Optical Accessories**

# **Light shield**

Description	Part ID	H1	
Light shield LS180	159-0321	120	



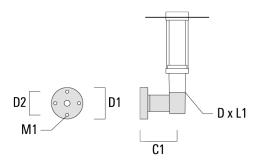
## **ZAT470-FT LED**



## **Mounting Accessories**

## Wall and pole brackets RZ

Description	Part ID	C1	D1	D2	D × L1	M1	Weight (kg)
Wall bracket RZO-400, single	115-1324	277	231	195	76 x 80	12	3.50



Pole bracket RZ2-400, double 115-1323 258 76 x 100 4.90

