## **ZAT470-FT LED**





### Description

IP66, Class I. IK08. Marine-grade, die-cast aluminium alloy. 5CE superior corrosion protection including PCS hardware. PMMA main lens. Silicone CCG® Controlled Compression Gasket. Luminaire is factory-sealed and does not need to be opened during installation.

Integral electronic converter with DALI interface in thermally separated compartment. CAD-optimised indirect optics for superior illumination and glare control. Factory installed LED circuit board.

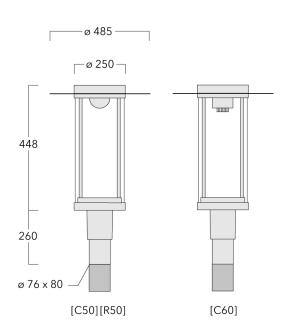
Including 0.5 m cable with a cable connector.

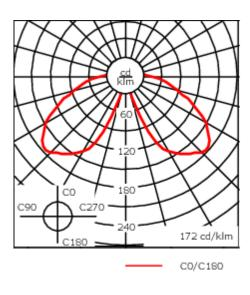
Weight	9.90 kg
Light distribution	symmetric distribution [C60]
Light source	LED-FT-24W / 700 mA - 3000 K
CRI	80
Power supply	EC
BUG	B1 U3 G2
LEDs	1
Rated input power	27 W
Rated lumens (lm)	
LED Lumen	3160.9
	3160.9 3160.9
LED Lumen	
LED Lumen Total Lumen	3160.9
LED Lumen Total Lumen Ta	3160.9
LED Lumen Total Lumen Ta Nominal Lumen (Im)	3160.9 25

#### 115-1761

#### **ZAT470-FT LED**







# **Specifications Material description**

Body Marine-grade, die-cast aluminium alloy

Lens PMMA

Colours RAL9004 Signal black

RAL9007 Grey aluminium

RAL7016 Anthracite grey

RAL9016 Traffic white

Gasket Silicone CCG® Controlled Compression Gasket

Fasteners PCS Polymer Coated Stainless Steel Hardware

Ingress protection IP66
Impact resistance IK08
Corrosion resistance 5CE

Windage 0.205 m<sup>2</sup>

## **Electrical description**

Driver / Ballast Integral electronic converter with DALI interface in thermally separated compartment

Power factor > 0.9

## **Additional information**

Lifetime Ta=25° L70B50 > 50000h

BUG Rating Please see individual Spec Sheets for classification of Backlight, Uplight and Glare

#### WE-EF LIGHTING (Thailand) Co., Ltd.

## 115-1761

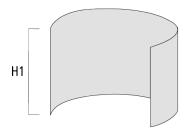
## **ZAT470-FT LED**



# **Optical Accessories**

# **Light shield**

Description	Part ID	H1
Light shield LS180	159-0321	120



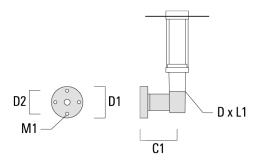
## **ZAT470-FT LED**



## **Mounting Accessories**

## Wall and pole brackets RZ

Description	Part ID	C1	D1	D2	D × L1	M1	Weight (kg)
Wall bracket RZO-400, single	115-1324	277	231	195	76 x 80	12	3.50



Pole bracket RZ2-400, double 115-1323 258 76 x 100 4.90

