PSY424 LED





Description

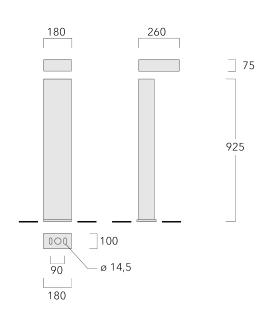
IP66. Class I. Class II on request. IK10. Marine-grade, all-aluminium construction. Pole section features galvanised steel reinforcement core. 5CE superior corrosion protection including PCS hardware. Silicone CCG® Controlled Compression Gasket. RFC® Reflection Free Contour main lens. Integral EC electronic converter in thermally-separated compartment. DALI. CAD-optimised optics for superior illumination and glare control. Factory installed LED circuit board. Pre-wired post complete with cable connecting box and fuse for mains connection. Optional 2200 K version up to max. 1050mA available. To be specified at time of ordering.

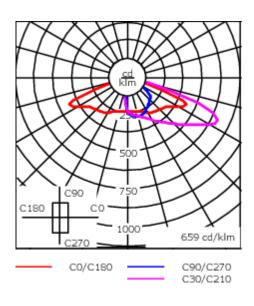
Supplied as a complete luminaire (luminaire head and standpipe). Please note: The standpipe height must be entered for the photometric calculation.

Weight	15.10 kg				
Light distribution	asymmetric, side throw [S70]				
Light source	LED-6/18W / 1050 mA - 2700 K				
CRI	80				
Power supply	EC				
LEDs	6				
Rated input power	21 W				
Nominal Lumen (lm)					
LED Lumen	410				
Total Lumen	2460				
Tj	85				
Rated lumens (lm)					
LED Lumen	339.7				
Total Lumen	2038.1				
Та	25				

PSY424 LED







Specifications Material description

Body Marine-grade, all-aluminium construction. Pole section features galvanised steel

reinforcement core

Lens RFC® Reflection Free Contour main lens

Colours

RAL9004 Signal black

RAL9006 White aluminium
RAL9007 Grey aluminium

RAL7016 Anthracite grey

RAL9016 Traffic white

Gasket Silicone CCG® Controlled Compression Gasket

Fasteners PCS Polymer Coated Stainless Steel Hardware

Ingress protection IP66/IP67
Impact resistance IK10
Corrosion resistance 5CE

Electrical description

Power supply 220-240V / 50-60 Hz

Driver / Ballast DALI
Power factor > 0.9

Surge protection 10kV (SP10)

Fagerhult Lighting Ltd

PSY424 LED



Additional information

Lifetime $Ta=25^{\circ} L90B10 > 90000h$

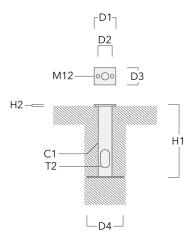
PSY424 LED



Mounting Accessories

Planted root

Description	Part ID	C1	D1	D2	D3	D4	H1	H2	T2	Weight (kg)
Planted root ESV2	300-9115	76	120	90	95	200	400	10	62 x 100	3.80



PSY424 LED



Control

DALI interface

Description	Part ID	Additional information	С
DALI interface	430-0013	DALI variant. The luminaire is equipped with a DT6 Dali driver (Dali 2.0).	90
		Dali 2.0 -Application controllers and Input devices defined -Single-masters and multi-masters allowed -Event priorities defined -Separate addressing & grouping from control gear	
		Note: Mixing Dali 1 and Dali 2.0 drivers can cause problems because the addressing and the command scope has changed!	9