

#### Description

IP67. IK10+. Stainless steel construction including PCS hardware. Safety glass lens, max. load 5 tonnes. Luminaire can be driven over at low speed. Silicone rubber gasket. Anti-wick technology, equipped with a cable gland and 0.5 meters of flexible, PVC-free cable.

Integral EC electronic converter. Advanced thermal management protects LEDs while optimising lumens output. Removable LED boards for upgrading. CAD-optimised optics for superior illumination and glare control. OLC® One LED Concept. 20° tiltable and 355° rotatable. 1-10 V analogue dimming or DALI interface (6 W luminaires only) available on request.

Luminaire installation blockout and sealable junction box included in supply.

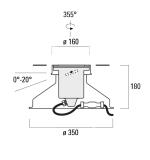
2700 K option available on request.

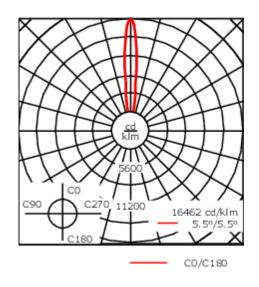
ASC Anti Slip Coating on request.

IMPORTANT! Inground blockouts must be installed with effective drainage, watch <strong><a href="https://vimeo.com/672613058">here.</a></strong>

Weight	4.00 kg
Light distribution	symmetric, very narrow beam, sharp cut-off [EES]
Light source	LED-3/6W / 700 mA - 2700 K
CRI	80
Power supply	EC
LEDs	3
Rated input power	7.5 W
Nominal Lumen (lm)	
LED Lumen	270
LED Lumen Total Lumen	270 810
Total Lumen	810
Total Lumen Tj	810
Total Lumen Tj <b>Rated lumens (lm)</b>	810 85

#### WE-EF LIGHTING Pty Ltd 47 Tarnard Drive, 3195 Braeside, Victoria - Phone: +61 3 8587 0444 - Fax: +61 3 8587 0499 info.australia@we-ef.com - https://we-ef.com/aus Subject to technical changes and errors. - Generated on 17/08/2025





### Specifications Material description

Stainless steel construction
Safety glass lens, max. load 5 tonnes
Stainless Steel
Silicone rubber gasket
PCS Polymer Coated Stainless Steel Hardware (unpainted)
IP67
IK10+

### **Electrical description**

Power supply	230V / 50 Hz
Driver / Ballast	Integral EC electronic converter
Termination	Junction box supplied

### **Additional information**

Warranty	The product is supplied with 10-year warranty. Please refer to the LED Warranty Statement located on www.we-ef.com for further details. Warranty void if installed without proper
	drainage.

ETC320-GB LED



## **Mounting Accessories**

### Installation cover

Description	Part ID	C1
Installation cover BE	185-0796	160



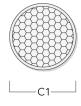
ETC320-GB LED

# we-ef

## **Optical Accessories**

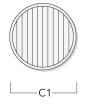
### Honeycomb louvre

Description	Part ID	C1
Honeycomb Louvre	185-2869	60



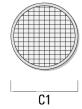
### Linear spread lens

escription	Part ID C1
ear spread lens IO-180	185-9612 6



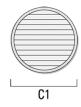
### ETC320-GB LED

#### Surface wash lens



### Linear louvre

Description	Part ID	Additional information	C1
Linear louvre IL for 120-GB LED	185-9614	ETC320	60



### ETC320-GB LED



### **Colour filter**

 Description
 Part ID

 Colour filter IF
 on request

