#### **FLC301 Surface mounted**



#### **Description**

IP66. IK07. Marine-grade, die-cast aluminium alloy. 5CE superior corrosion protection including PCS hardware. Safety glass lens. Silicone CCG® Controlled Compression Gasket. Luminaire is factory-sealed and does not need to be opened during installation.

Advanced thermal management protects LEDs while optimising lumens output. CAD-optimised optics for superior illumination and glare control.

Optical accessories are factory-installed. To be specified at time of ordering.

4W / 120V mains voltage version, ON-OFF Class I. Non-dimming.

6W / 24V DC low voltage version available upon request, ON-OFF Class III. Non-dimming.

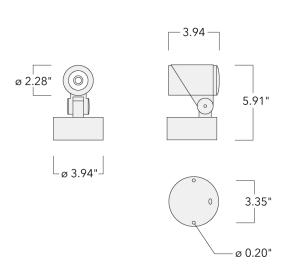
Dimmable version can only be done with a remote driver (120-277V)

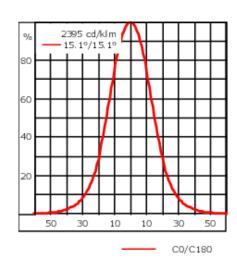
347V remote driver on request.

Weight	0.80 lb
Light distribution	symmetric, medium beam [M]
Light source	LED-1/4W / 350 mA - 3000 K
CRI	80
Power supply	electronic gear
LEDs	1
Rated input power	5 W
Nominal Lumen (lm)	
LED Lumen	490
Total Lumen	490
Tj	85
Delivered lumens (lm)	
LED Lumen	398.4
Total Lumen	398.4
Та	25

# we-et

#### **FLC301 Surface mounted**





## **Specifications**

### **Material description**

Body Marine-grade, die-cast aluminium alloy

Lens Safety glass lens

Colors

RAL9004 Black

RAL9007 Grey Metallic

RAL9016 White

RAL8019 Dark Bronze

Gasket Silicone CCG® Controlled Compression Gasket

PCS hardware **Fasteners** 

Ingress protection IP66 Impact resistance IK07 5CE Corrosion resistance 0.107 ft<sup>2</sup> Windage

## **Electrical description**

Power supply 120V AC/50-60 Hz (24V DC available upon request) Driver / Ballast Integral EC electronic converter (ON/OFF only)

>0.9 Power factor

#### **WE-EF LIGHTING USA, LLC**

### 145-7196



### **FLC301 Surface mounted**

### **Additional information**

Dimming 0-10V Dimming with Remote Driver only

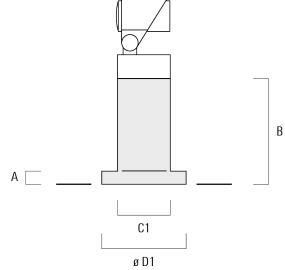
Listings ETL, UL-1598, CSA-C22.2#250.0. Suitable for Wet Locations.

### **FLC301 Surface mounted**

# **Mounting Accessories**

## **Short post EM**

Description	Part ID	Α	В	C1	D1	Weight (lb)
Short post EM1 for FLC301	145-9200	26	200	100	160	1.10
		]				



### **FLC301 Surface mounted**

# **Optical Accessories**

## **Linear spread lens**

Description	Part ID	C1
Linear spread lens IO-180	145-7229	42.5



### **FLC301 Surface mounted**

### Wallwash lens

Description	Part ID	C1	
Wallwash lens 10-20	145-7230	42.5	



## Honeycomb louvre

Description	Part ID C1
Honevcomb louvre IW	145-7231 42.5



#### **WE-EF LIGHTING USA, LLC**

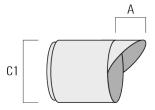
### 145-7196

# we-ef

### **FLC301 Surface mounted**

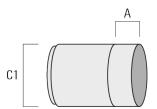
### **Glare shield**

Description	Part ID	Α	C1		
Glare shield ES	145-7232	20.5	58		



#### **Snoot**

C1
[



### 145-7196



### **FLC301 Surface mounted**

### **Control**

## **ON-OFF, 24VDC low voltage version**

Description	Part ID
24VDC low voltage version	0025