we-ef

FLC301 Surface mounted



Description

IP66. IK07. Marine-grade, die-cast aluminium alloy. 5CE superior corrosion protection including PCS hardware. Safety glass lens. Silicone CCG® Controlled Compression Gasket. Luminaire is factory-sealed and does not need to be opened during installation.

Advanced thermal management protects LEDs while optimising lumens output. CAD-optimised optics for superior illumination and glare control.

Optical accessories are factory-installed. To be specified at time of ordering.

 $4\mbox{W}$ / $120\mbox{V}$ mains voltage version, ON-OFF Class I. Non-dimming.

6W / 24V DC low voltage version available upon request, ON-OFF Class III. Non-dimming.

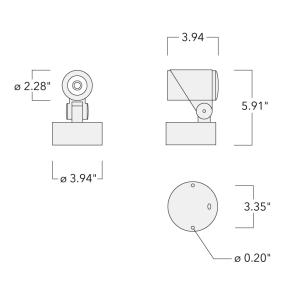
Dimmable version can only be done with a remote driver (120-277V)

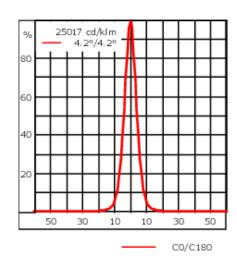
347V remote driver on request.

Weight	0.80 lb
Light distribution	symmetric, very narrow beam, 'sharp cut-off' [VNS]
Light source	LED-1/4W / 350 mA - 2700 K
CRI	80
Power supply	electronic gear
LEDs	1
Rated input power	5 W
Nominal Lumen (lm)	
LED Lumen	455
Total Lumen	455
_Tj	85
Delivered lumens (lm)	
LED Lumen	382.2
Total Lumen	382.2
Та	25

we-ef

FLC301 Surface mounted





Specifications

Material description

Body Marine-grade, die-cast aluminium alloy

Lens Safety glass lens

Colors

RAL9004 Black

RAL9007 Grey Metallic

RAL9016 White

RAL8019 Dark Bronze

Gasket Silicone CCG® Controlled Compression Gasket

Fasteners PCS hardware

Ingress protection IP66
Impact resistance IK07
Corrosion resistance 5CE
Windage 0.107 ft²

Electrical description

Power supply 120V AC/50-60 Hz (24V DC available upon request)
Driver / Ballast Integral EC electronic converter (ON/OFF only)

Power factor >0.9

WE-EF LIGHTING USA, LLC



FLC301 Surface mounted

Additional information

Dimming 0-10V Dimming with Remote Driver only

Listings ETL, UL-1598, CSA-C22.2#250.0. Suitable for Wet Locations.

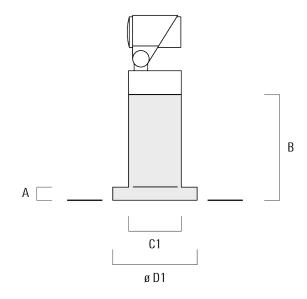
we-ef

FLC301 Surface mounted

Mounting Accessories

Short post EM

Description	Part ID	Α	В	C1	D1	Weight (lb)
Short post EM1 for FLC301	145-9200	26	200	100	160	1.10





FLC301 Surface mounted

Optical Accessories

Linear spread lens

Description	Part ID	C1
Linear spread lens IO-180	145-7229	42.5





FLC301 Surface mounted

Wallwash lens

Description	Part ID	C1
Wallwash lens IO-20	145-7230	42.5



Honeycomb louvre

scription Part ID	C1
nevcomb louvre IW 145-7231	42.5



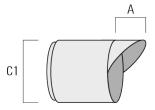
WE-EF LIGHTING USA, LLC



FLC301 Surface mounted

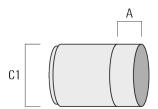
Glare shield

Description	Part ID	Α	C1
Glare shield ES	145-7232	20.5	58



Snoot

ion	ID A C
	7233 22.5 5



WE-EF LIGHTING USA, LLC



FLC301 Surface mounted

Control

ON-OFF, 24VDC low voltage version

Description	Part ID	
24VDC low voltage version	0025	