FLC301 Space frame





Description

IP66. IK07. Marine-grade, die-cast aluminium alloy. 5CE superior corrosion protection + primer including PCS hardware. Safety glass lens. Silicone CCG® Controlled Compression Gasket. Luminaire is factory-sealed and does not need to be opened during installation.

Integral EC electronic converter in thermally-separated compartment. Advanced thermal management protects LEDs while optimising lumens output. CAD-optimised optics for superior illumination and glare control.

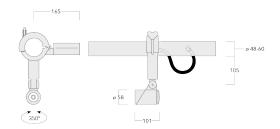
Including terminal box, for mounting on \emptyset 48-60 mm pipes or space frames.

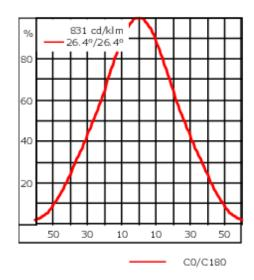
Mains voltage versions only, ON-OFF Class I or DALI interface available on request (converter in thermally-separated compartment); refer to accessory listings.

Weight	1.70 kg		
Light distribution	symmetric, wide beam [B]		
Light source	LED-1/4W / 350 mA - 4000 K		
CRI	80		
Power supply	EC		
LEDs	1		
Rated input power	5 W		
Rated lumens (lm)			
LED Lumen	410.1		
Total Lumen	410.1		
Та	25		
Nominal Lumen (lm)			
LED Lumen	530		
Total Lumen	530		
Тс	25		

we-ef

FLC301 Space frame





Specifications Material description

Body Marine-grade, die-cast aluminium alloy

Lens Safety glass lens

Colours RAL9004 Signal black

RAL9006 White aluminium
RAL9007 Grey aluminium

Gasket Silicone CCG® Controlled Compression Gasket

Fasteners PCS Polymer Coated Stainless Steel Hardware (unpainted)

Ingress protection IP66
Impact resistance IK07

Corrosion resistance 5CE+Primer

Electrical description

Driver / Ballast Integral EC electronic converter in thermally-separated compartment

Additional information

Lifetime Ta=25° L90B10 > 90000h

FLC301 Space frame



Control

1-10 V analogue dimming interface

Description	Part ID	С
1-10 V analogue dimming interface	430-0011	90

DALI interface

Description	Part ID	Additional information
DALI interface	430-0013	DALI variant. The luminaire is equipped with a DT6 Dali driver (Dali 2.0).
		Dali 2.0
		-Application controllers and Input devices defined
		-Single-masters and multi-masters allowed
		-Event priorities defined
		-Separate addressing & grouping from control gear
		Note: Mixing Dali 1 and Dali 2.0 drivers can cause problems because the addressing and the command scope has changed!

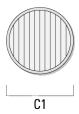
FLC301 Space frame



Optical Accessories

Linear spread lens

Description	Part ID	C1	
Linear spread lens IO-180	145-7229	42.5	



Wallwash lens

escription Pa	C1
allwash lens IO-20	42.5

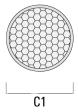




FLC301 Space frame

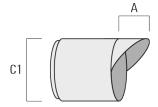
Honeycomb louvre

Description	Part ID	C1
Honeycomb louvre IW	145-7231	42.5



Glare shield

Description	ID A	C1
Glare shield ES	7232 20.5	58





FLC301 Space frame

Snoot

Description Part ID A	21
t ET 145-7233 22	

