





Description

IP66. IK07. Marine-grade, die-cast aluminium alloy. 5CE superior corrosion protection + primer including PCS hardware. Safety glass lens. Silicone CCG® Controlled Compression Gasket. Luminaire is factory-sealed and does not need to be opened during installation.

Advanced thermal management protects LEDs while optimising lumens output. CAD-optimised optics for superior illumination and glare control.

Mains voltage versions, ON-OFF Class I. Integral EC electronic converter.

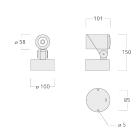
24VDC low voltage versions, ON-OFF Class III.

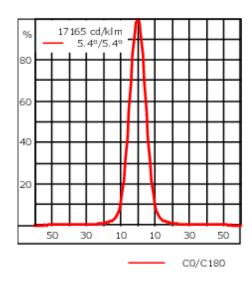
Remote 24VDC power supply to be ordered separately.

Weight	0.80 kg
Light distribution	symmetric, very narrow beam [EE]
Light source	LED-1/4W / 350 mA - 2700 K
CRI	80
Power supply	EC
LEDs	1
Rated input power	5 W
Nominal Lumen (lm)	
LED Lumen	490
Total Lumen	490
Тј	85
Rated lumens (lm)	
LED Lumen	415.5
Total Lumen	415.5
Та	25

we-ef

FLC301 Surface mounted





Specifications Material description

Body Marine-grade, die-cast aluminium alloy

Lens Safety glass lens

Colours RAL9004 Signal black

RAL9006 White aluminium
RAL9007 Grey aluminium

Gasket Silicone CCG® Controlled Compression Gasket

Fasteners PCS Polymer Coated Stainless Steel Hardware (unpainted)

Ingress protection IP66
Impact resistance IK07

Corrosion resistance 5CE+Primer Windage 0.01 m²

Electrical description

Driver / Ballast Integral EC electronic converter

Power factor >0.9

Additional information

Lifetime Ta=40° L90B10 > 90000h

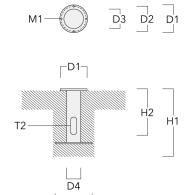
we-ef

FLC301 Surface mounted

Mounting Accessories

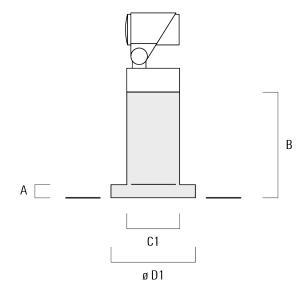
Planted root

Description	Part ID	D1	D2	D3	D4	H1	H2	M1	T1	T2	Weight (kg)
Planted root ESV4	300-0461-AP	150	130	60	89	400	350	8	200	50 x 100	3.85



Short post EM

Description	Part ID	Α	В	C1	D1	Weight (kg)
Short post EM1 for FLC301	145-9200	26	200	100	160	1.10



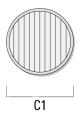


FLC301 Surface mounted

Optical Accessories

Linear spread lens

Description	Part ID	C1	
Linear spread lens IO-180	145-7229	42.5	



Wallwash lens

Description Par	C1
Vallwash lens IO-20 14	42.5

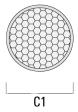




FLC301 Surface mounted

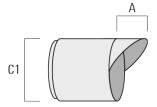
Honeycomb louvre

Description	Part ID	C1
Honeycomb louvre IW	145-7231	42.5



Glare shield

Description
Glare shield ES

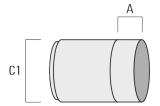




FLC301 Surface mounted

Snoot

Description	Part ID	Α	C1
Snoot ET	145-7233	22.5	58





FLC301 Surface mounted

Control

ON-OFF, 24VDC low voltage version

Description	Part ID
24VDC low voltage version	0025