we-ef

DAS120-PM LED PENDANT MOUNT



Description

IP66, Class I. IK07. Marine-grade, die-cast aluminum alloy. 5CE superior corrosion protection including PCS hardware. Silicone CCG® Controlled Compression Gasket. Safety glass lens. Two cable entries. Ceiling mount through canopy. Cable suspension 1.5 - 5 ft., to be specified at time at ordering. Integral driver, thermally separated. CAD-optimized optics for superior illumination and glare control. OLC® One LED Concept. Factory installed LED circuit board. 0-10V Dimming comes standard with luminaire. The luminaire is factory-sealed and does not need to be opened during installation.

Optional 2200 K version available, to be specified at time of ordering.

Specify product with 7 Digit product code - Finish Color. Accessories, such as mounting, optical, and electrical, must be specified separately.

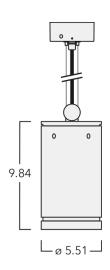
Example: XXX-XXXX - 9004 (Black)

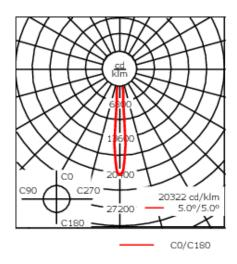
+ XXX-XXXX (Accessory 1)

Weight 7.90 lb Light distribution symmetric, very narrow beam, 'sharp cut-off' [VNS] Light source LED-12/24W / 700 mA - 2700 K CRI 80 Power supply electronic gear LEDs 12 Rated input power 27 W Nominal Lumen (Im) LED Lumen 270 Total Lumen 3240 Tj 85 Delivered lumens (Im) LED Lumen 245.6 Total Lumen 2947.4 Ta 25		
Light source LED-12/24W / 700 mA - 2700 K CRI 80 Power supply electronic gear LEDs 12 Rated input power 27 W Nominal Lumen (Im) LED Lumen 270 Total Lumen 3240 Tj 85 Delivered lumens (Im) LED Lumen 245.6 Total Lumen 2947.4	Weight	7.90 lb
CRI 80 Power supply electronic gear LEDs 12 Rated input power 27 W Nominal Lumen (Im) LED Lumen 270 Total Lumen 3240 Tj 85 Delivered lumens (Im) LED Lumen 245.6 Total Lumen 2947.4	Light distribution	
Power supply electronic gear LEDs 12 Rated input power 27 W Nominal Lumen (Im) LED Lumen 270 Total Lumen 3240 Tj 85 Delivered lumens (Im) LED Lumen 245.6 Total Lumen 2947.4	Light source	LED-12/24W / 700 mA - 2700 K
LEDs 12 Rated input power 27 W Nominal Lumen (Im) LED Lumen 270 Total Lumen 3240 Tj 85 Delivered lumens (Im) LED Lumen 245.6 Total Lumen 2947.4	CRI	80
Rated input power 27 W Nominal Lumen (Im) LED Lumen 270 Total Lumen 3240 Tj 85 Delivered lumens (Im) LED Lumen 245.6 Total Lumen 2947.4	Power supply	electronic gear
Nominal Lumen (Im) LED Lumen 270 Total Lumen 3240 Tj 85 Delivered lumens (Im) LED Lumen 245.6 Total Lumen 2947.4	LEDs	12
LED Lumen 270 Total Lumen 3240 Tj 85 Delivered lumens (lm) LED Lumen 245.6 Total Lumen 2947.4	Rated input power	27 W
Total Lumen 3240 Tj 85 Delivered lumens (lm) LED Lumen 245.6 Total Lumen 2947.4	Nominal Lumen (lm)	
Tj 85 Delivered lumens (Im) LED Lumen 245.6 Total Lumen 2947.4	LED Lumen	270
Delivered lumens (Im) LED Lumen 245.6 Total Lumen 2947.4	Total Lumon	2240
LED Lumen 245.6 Total Lumen 2947.4	Total Luffleff	3240
Total Lumen 2947.4		
	Тј	
Ta 25	Tj Delivered lumens (lm)	85
	Tj Delivered lumens (Im) LED Lumen	245.6

we-ef

DAS120-PM LED PENDANT MOUNT





Specifications

Material description

Body Marine-grade, all aluminium construction

Lens Safety glass lens

Colors

RAL9004 Black

RAL9007 Grey Metallic

RAL9016 White

RAL8019 Dark Bronze

Gasket Silicone CCG® Controlled Compression Gasket

Fasteners PCS Polymer Coated Stainless Steel Hardware

Ingress protection IP66
Impact resistance IK07
Corrosion resistance 5CE

Electrical description

Driver / Ballast Integral EC electronic converter in thermally-separated compartment

Power factor >0.9

WE-EF LIGHTING USA, LLC



DAS120-PM LED PENDANT MOUNT

Additional information

Lifetime	Ta=25°/40° L90B10 > 90000h
Listings	Contact WE-EF USA for ETL/UL certification status.

DAS120-PM LED PENDANT MOUNT



Optical Accessories

Linear spread lens

Description	Part ID	Additional information	C1
IO-180-DAC120-LED	134-2000	Broadens light distribution in one plane only. Ideally suitable for [M] [VN] [VNS]. Does not fit in combination with [W] lens. A maximum of one internal optical accessory. Internal component, factory installed.	4.05

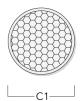




we-ef

Honeycomb louvre

Description	Part ID	Additional information	C1
IW-DAC120-LED	134-2002	Honeycomb louvre, matt black Teflon® coated. For luminaires equipped with [W] [M] light distribution. A maximum of one internal optical accessory. Internal component, factory installed.	4.05

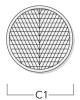




DAS120-PM LED PENDANT MOUNT

Wallwash lens

Description	Part ID	C1
IO-20-WW-DAC120-LED	134-2001	3.62





DAS120-PM LED PENDANT MOUNT

Mounting Accessories

Adaptor for side conduit entry

