CFS540 LED

we-ef



Description

IP66, Class I. Class II on request. IK08. Marine-grade, diecast aluminium alloy. 5CE superior corrosion protection including PCS hardware. Silicone CCG® Controlled Compression Gasket. RFC® Reflection Free Contour main lens. Integral EC electronic converter in thermally separated compartment. CAD-optimised optics for superior illumination and glare control. OLC® One LED Concept. Factory installed LED circuit board. The luminaire is factory-sealed and does not need to be opened during installation. Optional 2200 K version available. To be specified at time of ordering.

Includes cable connector, for cable 9-14 mm. +/- 14° adjustable to compensate for sloping catenary systems.

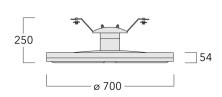
| Weight | 13.30 kg |
|--------------------|------------------------------|
| Light distribution | rectangular [R] |
| Light source | LED-36/108W / 1050 mA - 3000 |
| | K |
| CRI | 70 |
| Power supply | EC |
| LEDs | 36 |
| Rated input power | 115 W |
| Nominal Lumen (lm) | |
| LED Lumen | 490 |
| Total Lumen | 17640 |
| Tj | 85 |
| Rated lumens (lm) | |
| LED Lumen | 431.9 |
| Total Lumen | 15548.3 |
| Та | 25 |

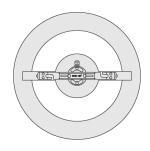
WE-EF LEUCHTEN GmbH

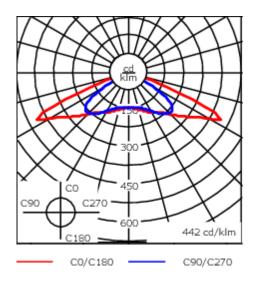
105-0152-70

CFS540 LED









Specifications Material description

Body Marine-grade, die-cast aluminium alloy

Lens PMMA RFC® Reflection Free Contour technology

Colours RAL9004 Signal black

RAL9006 White aluminium

RAL9007 Grey aluminium

RAL7016 Anthracite grey

RAL9016 Traffic white

Gasket Silicone CCG® Controlled Compression Gasket

Fasteners PCS Polymer Coated Stainless Steel Hardware

Ingress protection IP66
Impact resistance IK08
Corrosion resistance 5CE
Windage 0.13 m²

Electrical description

Power supply 220-240V / 50-60 Hz

Driver / Ballast Integral EC electronic converter

Power factor < 0.9

Surge protection 6/6 kV (optional SP10)

WE-EF LEUCHTEN GmbH

105-0152-70

CFS540 LED



Additional information

Lifetime Ta=25° L90B10 > 90000h