we-ef

ZFT430-FT LED



Description

Post top luminaire with shielded light source and canopy highlight feature.

IP66. Class I. IK09. Marine-grade, die-cast aluminum alloy. 5CE superior corrosion protection including PCS hardware. Silicone CCG® Controlled Compression Gasket. PMMA main lens. CAD-optimized indirect optics for superior illumination and glare control. Integral driver in thermally separated compartment. Factory-installed LED circuit board. 0-10V Dimming comes standard with luminaire. Luminaire is factory-sealed and does not need to be opened during installation.

Recommended mounting height 10-20 ft.

Specify product with 7 Digit product code - Finish Color. Accessories, such as mounting, optical, and electrical, must be specified separately.

Example: XXX-XXXX-9004 (Black)

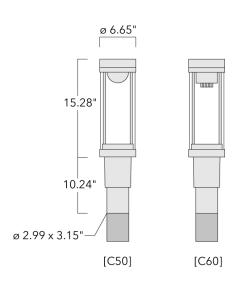
+ XXX-XXXX (Accessory 1)

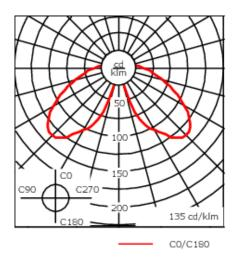
Weight	11.91 lbs lb					
Light distribution	symmetric distribution [C60]					
Light source	LED-FT-24W (3000K)					
CRI	80					
Power supply	electronic gear					
BUG	B1 U3 G1					
LEDs	1					
Rated input power	27 W					
Delivered lumens (lm)						
LED Lumen	2609.8					
Total Lumen	2609.8					
Та	25					
Nominal Lumen (lm)						
LED Lumen	4220					
Total Lumen	4220					
Тс	25					

115-1241

ZFT430-FT LED







Specifications

Material description

Body Marine-grade, die-cast aluminum alloy.

Lens Clear polycarbonate outer lens

Colors RAL9004 Black

RAL9007 Grey Metallic

RAL9016 White

RAL8019 Dark Bronze

Gasket Silicone rubber gasket

Fasteners PCS polymer coated stainless steel hardware

Ingress protection IP66
Impact resistance IK09
Corrosion resistance 5CE

Windage 0.104 m²

115-1241

ZFT430-FT LED



Electrical description

Power supply Integral [ECG] LED driver in 120V-277V

Driver / Ballast Integral EC electronic converter

Power factor > 0.9

Surge protection In-line bracket 10kV Surge Protector

Additional information

Lifetime	$Ta=25^{\circ}/40^{\circ} L70B50 > 50000h$

BUG Rating Please see individual Spec Sheets for classification of Backlight, Uplight and Glare.

Listings ETL, UL-1598, CSA-C22.2#250.0. Suitable for Wet Locations.

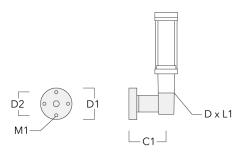
ZFT430-FT LED



Mounting Accessories

Wall and pole brackets RZ

Description	Part ID	C1	D1	D2	D × L1	M1	Weight (lb)
RZO-400 Wall bracket, single	115-1324	10.90"	9.1"	7.67"	3" x 3"	0.47"	7.72 lbs



RZ2-400 Pole bracket, double	115-1323	10.16"	3" x 3"	10.8 lbs	
------------------------------	----------	--------	---------	----------	--

