FLC311 Spigot mounted





Description

IP66. IK08. Marine-grade, die-cast aluminium alloy. 5CE superior corrosion protection including PCS hardware. Safety glass lens. Silicone CCG® Controlled Compression Gasket. Luminaire is factory-sealed and does not need to be opened during installation.

Integral EC electronic converter. Advanced thermal management protects LEDs while optimising lumens output. CAD-optimised optics for superior illumination and glare control. Including 1.5 m of flexible PVC free cable. Knuckle permits 340° rotation, forward tilt 73° and backward tilt 90°.

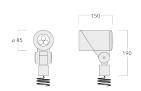
Mains voltage versions, ON-OFF Class I. 1-10 V analogue dimming or DALI interface available on request; refer to accessory listings.

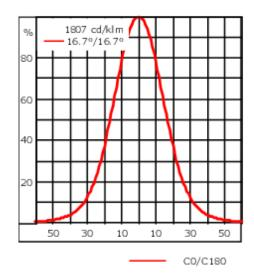
Optical accessories are factory-installed. To be specified at time of ordering.

Weight	1.60 kg
Light distribution	symmetric, medium beam [M]
Light source	LED-3/6W / 180 mA - 2700 K
CRI	80
Power supply	EC
LEDs	3
Rated input power	7.5 W
Nominal Lumen (lm)	
LED Lumen	260
Total Lumen	780
Tj	85
Rated lumens (lm)	
LED Lumen	200.1
Total Lumen	600.4
Та	25

we-ef

FLC311 Spigot mounted





Specifications Material description

Body Marine-grade, die-cast aluminium alloy

Lens Safety glass lens

Colours RAL9004 Signal black

RAL9006 White aluminium

RAL9007 Grey aluminium

RAL7016 Anthracite grey

RAL9016 Traffic white

Gasket Silicone CCG® Controlled Compression Gasket

Fasteners PCS hardware

Ingress protection IP66
Impact resistance IK08
Corrosion resistance 5CE
Windage 0.020 m²

Electrical description

Driver / Ballast DALI
Power factor >0.9

Additional information

Lifetime $Ta=25^{\circ} L90B10 > 90000h$ Energy efficiency class D-E (Light source)

Fagerhult Lighting Ltd

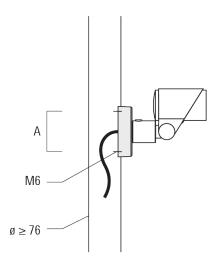
we-ef

FLC311 Spigot mounted

Mounting Accessories

Flat surface and Column fitter

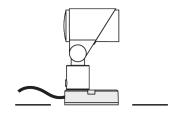
Description	Part ID	А	В	Weight (kg)
Column fitter FLC300	145-9536	70		0.20

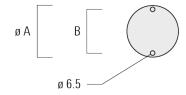


Flat surface fitter FLC300

145-9535

100 85 0.20



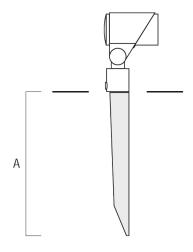




FLC311 Spigot mounted

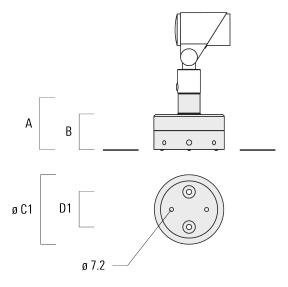
Ground spike EF

Description	Part ID	Α	Weight (kg)
Ground spike EF1 for FLC300	310-9102	270	1.20



Junction box JB1

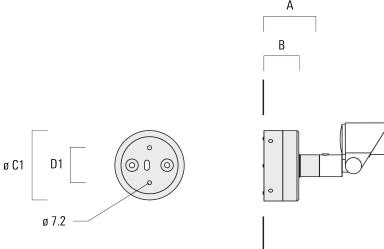
Description	Part ID	Α	В	C1	D1	Weight (kg)
Junction hoy IR1 with side entry	310-9002	107	67	135	67	1 20





FLC311 Spigot mounted

Description	Part ID	Α	В	C1	D1	Weight (kg)
Junction box JB1 with wall entry	310-9025	107	67	135	67	1.10





FLC311 Spigot mounted

Optical Accessories

Flood lens

Description	Part ID	C1	
IO-360-FLC311 for [EE]	145-7786	59	

59



IO-360-FLC311 for [EES] 145-7780





FLC311 Spigot mounted

Linear spread lens

Description	Part ID	C1
IO-180-FLC311	145-7781	59



Wallwash lens

Description Part ID	C1
IO-20-FLC311 145-77	2 59

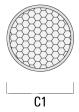




FLC311 Spigot mounted

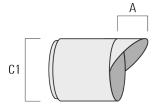
Honeycomb louvre

Description	Part ID	C1
IW-FLC311	145-7783	59



Glare shield

n Part ID A			C1
145-7784 34	1157701 21	1/5 770/ 2/	4 OF

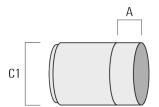




FLC311 Spigot mounted

Snoot

Description	Part ID	Α	C1
ET-FLC311	145-7785	34	85



FLC311 Spigot mounted



Control

0-10 V, 24VDC low voltage version

Description	Part ID
24VDC low voltage version, 0-10 V	0033