# we-ef

#### FLC321 Wall bracket



### **Description**

IP66. IK08. Marine-grade, all aluminium construction. 5CE superior corrosion protection including PCS hardware. Safety glass lens. Silicone CCG® Controlled Compression Gasket. Luminaire is factory-sealed and does not need to be opened during installation.

Integral EC electronic converter. Advanced thermal management protects LEDs while optimising lumens output. CAD-optimised optics for superior illumination and glare control. Two cable entries.

12W, 18W, 26W / 120-277V / 0-10V Dimming.

24VDC low voltage versions, ON-OFF. (available upon request)

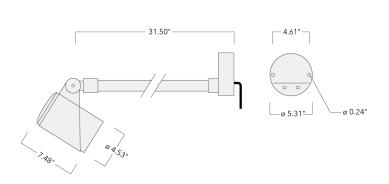
Knuckle permits 340° rotation, forward tilt 54° and backward tilt 90°.

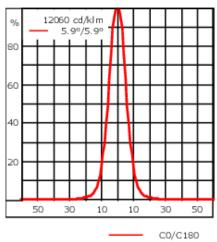
Remote 24VDC power supply to be ordered separately. Optical accessories are factory-installed. To be specified at time of ordering.

Weight	5.70 lb
Light distribution	symmetric, very narrow beam, 'sharp cut-off' [VNS]
Light source	LED-6/12W / 700 mA - 3000 K
CRI	80
Power supply	electronic gear
LEDs	6
Rated input power	14.5 W
Nominal Lumen (lm)	
LED Lumen	290
Total Lumen	1740
Tj	85
Delivered lumens (lm)	
LED Lumen	225.5
Total Lumen	1353
Та	25

# we-ef

#### FLC321 Wall bracket





# **Specifications Material description**

Body Marine-grade, all aluminium construction

Lens Safety glass lens

Colors RAL9004 Black

RAL9007 Grey Metallic

RAL9016 White

Gasket Silicone CCG® Controlled Compression Gasket

Fasteners PCS hardware

Ingress protection IP66
Impact resistance IK08
Corrosion resistance 5CE
Windage 0.969 ft²

### **Electrical description**

Driver / Ballast 120-277V AC/50-60 Hz (24VDC available upon request)

#### **Additional information**

Lifetime	Ta=25°/40° L90B10 > 90000h
Listings	ETL, UL-1598, CSA-C22.2#250.0. Suitable for Wet Locations.



### **FLC321 Wall bracket**

### Control

#### **DALI** interface

Description	Part ID	
Low voltage DALI interface	0026	

## 0-10 V, 24VDC low voltage version

Description	Part ID
24VDC low voltage version, 0-10 V	0033



# we-ef

# **Optical Accessories**

### **Softening Lens**

Description	Part ID	C1
Flood lens IO-360	145-9992	3.43





### **FLC321 Wall bracket**

## **Linear spread lens**

Description	Part ID	C1
Linear spread lens IO-180	145-9991	3.43



### Wallwash lens

escription Part ID	C1
Vallwash lens IO-20 145-99	3.43

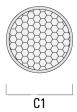


# we-ef

### **FLC321 Wall bracket**

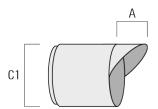
# Honeycomb louvre

Description	Part ID	C1
Honeycomb louvre IW	145-9994	3.43



### Glare shield

escription Part ID A C1
are shield ES 145-9995 2.17 4.49





### **FLC321 Wall bracket**

#### Snoot

Description	Part ID	Α	C1
Snoot ET	145-9996	2.20	4.49

