we-ef

FLC311 Surface mounted



Description

IP66. IK08. Marine-grade, die-cast aluminium alloy. 5CE superior corrosion protection including PCS hardware. Safety glass lens. Silicone CCG® Controlled Compression Gasket. Luminaire is factory-sealed and does not need to be opened during installation.

Integral EC electronic converter. Advanced thermal management protects LEDs while optimising lumens output. CAD-optimised optics for superior illumination and glare control. One cable entry.

Optical accessories are factory-installed. To be specified at time of ordering.

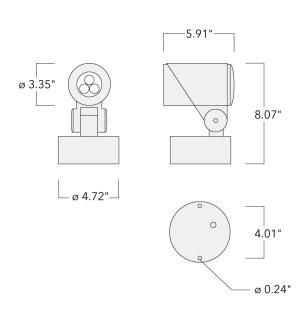
6-12W / 120V / 0-10V Dimming. 6W / 24V DC / 0-10V Dimming. (available upon request)

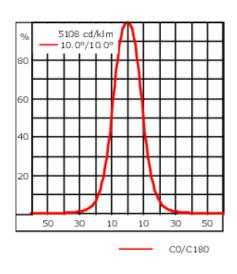
Contact the factory for 277V or 347V options.

2.20 lb
symmetric, very narrow beam [VN]
LED-3/9W / 250 mA - 4000 K
80
electronic gear
3
11 W
390
1170
85
302.6
907.8
25

we-ef

FLC311 Surface mounted





Specifications

Material description

Body Marine-grade, die-cast aluminium alloy

Lens Safety glass lens

Colors

RAL9004 Black

RAL9007 Grey Metallic

RAL9016 White

RAL8019 Dark Bronze

Gasket Silicone CCG® Controlled Compression Gasket

Fasteners PCS hardware

Ingress protection IP66
Impact resistance IK08
Corrosion resistance 5CE
Windage 0.269 ft²

Electrical description

Power supply 120-277VAC/50-60 Hz (24V DC available upon request)

Driver / Ballast Integral [ECG] electronic driver 120V-277V. (24VDC low voltage, available upon request)

Power factor >0.9

WE-EF LIGHTING USA, LLC



FLC311 Surface mounted

Additional information

Lifetime	Ta=25°/40° L90B10 > 90000h
Dimming	0-10V Dimming as standard

Listings ETL, UL-1598, CSA-C22.2#250.0. Suitable for Wet Locations.

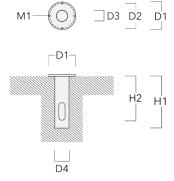


FLC311 Surface mounted

Mounting Accessories

Planted root

Description	Part ID	D1	D2	D3	D4	H1	H2	M1	Weight (lb)
Planted root ESV4	300-0461	5.71	5.12	4.01	4.25	15.75	13.78	.31	15.50

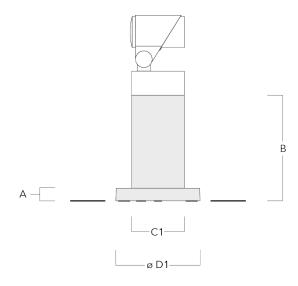


we-ef

FLC311 Surface mounted

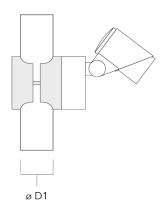
Short post EM

Description	Part ID	А	В	C1	D1	Weight (lb)
Short post FM1 for FLC311/321	146-7169	1 02	7 87	4 72	6.30	3 97

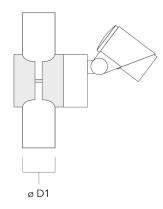


Pole clamp SP

Description	Part ID	D1	Weight (lb)
Pole clamp SP1-M5, single (Ø 38-60)	146-7201	38-60	1.20



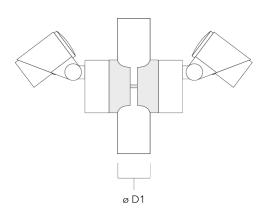
Description	Part ID	D1	Weight (lb)
Pole clamp SP1-M5, single (Ø 76-89)	146-7202	76-89	1.10



Pole clamp SP2-M5, double (Ø 38-60)

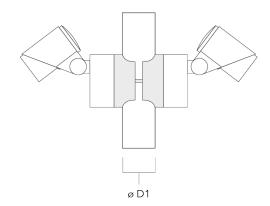
146-7203

38-60 1.30



WE-EF LIGHTING USA, LLC

Description	Part ID	D1	Weight (lb)
Pole clamp SP2-M5, double (Ø 76-89)	146-7204	76-89	1.20





FLC311 Surface mounted

Control

DALI interface

Description	Part ID
Low voltage DALI interface	0026

0-10 V, 24VDC low voltage version

Description	Part ID
24VDC low voltage version, 0-10 V	0033



Optical Accessories

Softening Lens

Description	Part ID	C1
Flood lens IO-360 for [EE]	145-7786	59



Flood lens IO-360 for [EES]

145-7780

59



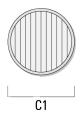
C1



FLC311 Surface mounted

Linear spread lens

Description	Part ID	C1
Linear spread lens IO-180	145-7781	59



Wallwash lens

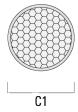
ription Part ID C1
wash lens 10-20 145-7782 5





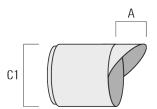
Honeycomb louvre

Description	Part ID	C1
Honeycomb louvre IW	145-7783	59



Glare shield

Description	rt ID A	C1
Glare shield ES	5-7784 34	85



WE-EF LIGHTING USA, LLC



FLC311 Surface mounted

Snoot

Description	Part ID	Α	C1		
Snoot ET	145-7785	34	85		

