

#### Description

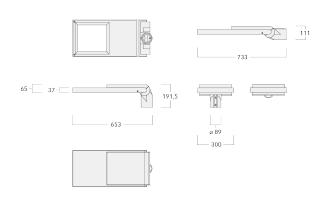
IP66, Class I or Class II. IK08. Marine-grade, die-cast aluminium alloy. 5CE superior corrosion protection including PCS hardware. CCG<sup>®</sup> Controlled Compression Gasket. Non-reflective flat safety glass cover, hinged. Integral EC electronic converter. CAD-optimised optics for superior illumination and glare control. OLC<sup>®</sup> One LED Concept. Factory installed LED circuit board. The luminaire is factory-sealed and does not need to be opened during installation. Can be used as post top or side entry version. Specification at time of order is recommended.

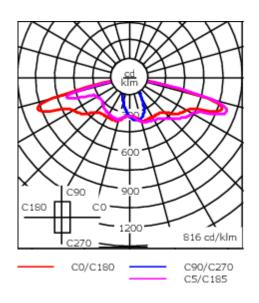
Spigot Ø 76 x 100 mm. Spigot Ø 60 x 100 mm or 42 x 100 mm option available. Must be indicated during order placement.

Contact WE-EF direct or your local WE-EF sales representative for an individual solution designed to precisely meet your needs.

Photometric files (IES, LDT) for light distributions [S61] [S65][S66][S70][R60][R61][P66][Q66][A61] with Backlight Shield on request.

Weight	8.6 kg
Light distribution	pedestrian/bicycle lane [P66]
Light source	LED-48/48W / 350 mA - 4000 K
CRI	80
Power supply	EC
LEDs	48
Rated input power	52 W
Nominal Lumen (lm)	
LED Lumen	170
Total Lumen	8160
Тј	85
Rated lumens (lm)	
LED Lumen	150.6
Total Lumen	7230.4
Та	25





# Specifications Material description

Body	Marine-grade, die-cast aluminium alloy
Lens	Non-reflective safety glass lens
Colours	RAL9004 Signal blackRAL9006 White aluminiumRAL9007 Grey aluminium
Gasket	CCG <sup>®</sup> Controlled Compression Gasket
Fasteners	PCS Polymer Coated Stainless Steel Hardware
Ingress protection	IP66
Impact resistance	IK08
Corrosion resistance	5CE+Primer
Windage	0.1956 m <sup>2</sup>

### **Electrical description**

Driver / Ballast	Integral EC electronic converter. DALI
Power factor	> 0.9
Surge protection	In-pole surge protection SP10 device supplied. Please refer to WE-EF installation instructions for details. Use suffix +A for Integral surge protection.

# Additional information

Lifetime

Ta=40° L90B10 > 90000h

#### AFL130 LED

# Control

# Eco Step Dim<sup>®</sup> Advanced

Description	Part ID
Eco Step Dim <sup>®</sup> Advanced LED	430-0002

#### **R2C Ready to Connect**

Description	Part ID
R2C Ready to Connect (top)	430-0019
R2C Ready to Connect (below)	430-0027
R2C Ready to Connect (top and below)	430-0032



AFL130 LED

# **Optical Accessories**

#### **Backlight shield**

DescriptionPart IDAdditional informationBacklight shield LS180102-0959-48LEDGlare Shield for backlight spill. Suitable for [S65] [R60] lenses.

Glare Shield factory-installed or available as retrofit kit. Must be specified at time of ordering.

we-ef



AFL130 LED

# we-ef

# **Mounting Accessories**

#### **Bird deterrent**

Description	Part ID
Bird deterrent BD	430-0015



# Adaptor Description Part ID Adaptor AFL100 102-0392



#### AFL130 LED

# we-ef

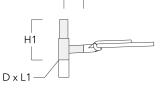
# Wall and pole brackets RE

Description	Part ID	C1	D1	D2	D × L1	H1	M1	Weight (kg)
RE2-540 Pole bracket, double	111-0043	200			76 x 130	550		5.30
	H1 D x L1		25		-			
REO-540 Wall bracket	111-0084	180	230	195			12	3.20



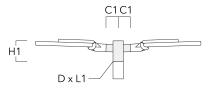
# AFL130 LED

Description	Part ID	C1 D	1 D2	D × L1	H1	M1	Weight (kg)
RE1-540 Pole bracket, single	111-0042	200		76 x 130	500		4.60
		C1					



#### Pole brackets RF

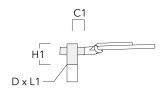
Description	Part ID	C1	D × L1	H1	Weight (kg)
RF2-540 Pole bracket, double	111-0047	200	76 x 80	200	3.30



# we-ef

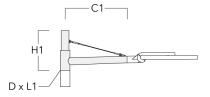
# AFL130 LED

Description	Part ID	C1	D × L1	H1	Weight (kg)
RF1-540 Pole bracket, single	111-0046	200	76 x 80	200	2.60



# Wall and pole brackets RX

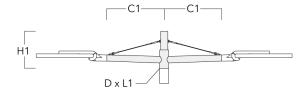
Description	Part ID	C1	D1	D2	D × L1	H1	H2	M1	M2	Weight (kg)
RX1-540 Pole bracket, single	111-0054	1000			76 x 130	550				6.8





# AFL130 LED

Description Part ID C1 D1 D2 D × L1 H1 H2 M1 M2 Weight (kg)
-------------------------------------------------------------



RX0-540 Wall bracket	111-0086	1000 1	40 100	450	385	30	12	5.20

