
we-ef

RMC320 LED



Description

Surface-mounted wall luminaire.

IP66. Class I. IK07. Marine-grade, die-cast aluminum alloy. 5CE superior corrosion protection including PCS hardware. Silicone CCG® Controlled Compression Gasket. Safety glass lens. Two cable entries. CAD-optimized optics for superior illumination and glare control. Integral driver. OLC® One LED Concept. Factory-installed LED circuit board. 0-10V Dimming comes standard with luminaire.

Suitable for Up, Down, or Up/Down light distribution. Suitable for installation over 4" recessed junction box. Emergency Lighting Package option available; to be specified as accessory with order.

Specify product with 7 Digit product code - Finish Color. Accessories, such as mounting, optical, and electrical, must be specified separately.

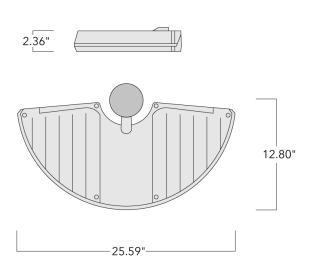
Example: XXX-XXXX-9004 (Black)

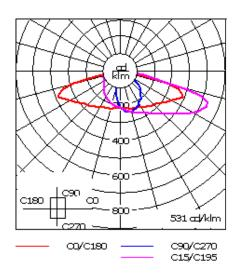
+ XXX-XXXX (Accessory 1)

Weight	16.50 lb					
Light distribution	[S70] Type II Short					
Light source	LED-18/36W / 700 mA - 4000 K					
CRI	80					
Power supply	electronic gear					
BUG	B1 U0 G1					
LEDs	18					
Rated input power	41 W					
Nominal Lumen (lm)						
LED Lumen	310					
Total Lumen	5580					
Total Lumen Tj	5580 85					
Тј						
Tj Delivered lumens (lm)	85					
Tj Delivered lumens (lm) LED Lumen	262.2					

RMC320 LED







Specifications

Material description

Body Marine-grade die-cast aluminium alloy

Lens PMMA RFC® Reflection Free Contour technology

Colors RAL9004 Black

RAL9007 Grey Metallic

RAL9016 White

RAL8019 Dark Bronze

Gasket Silicone rubber gasket

Fasteners PCS Polymer Coated Stainless Steel hardware

Ingress protection IP66
Impact resistance IK08
Corrosion resistance 5CE
Windage 0.4

RMC320 LED



Electrical description

Power supply Integral [ECG] electronic driver 120V-277V. 0-10V dimmable, to be specified with order.

Driver / Ballast Integral EC electronic converter

Power factor > 0.9

Surge protection Integral 10kV Surge Protector

Additional information

Lifetime	$Ta=25^{\circ}/40^{\circ} L90B10 > 90000h$

BUG Rating Please see individual Spec Sheets for classification of Backlight, Uplight and Glare.

Listings ETL, UL-1598, CSA-C22.2#250.0. Suitable for Wet Locations.

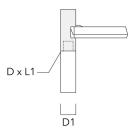
RMC320 LED



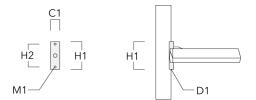
Mounting Accessories

Wall and pole brackets RM

Description	Part ID	C1	C2	C3	D1	D × L1 H1	H2	M1	Weight (lb)
RM1-76 (OD=102)	105-9847				4	3 x 3			2.20



RM1-S 105-9845 1.97 ≥ 2.99 5.90 4.88 0.43 1.30

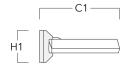


RMC320 LED

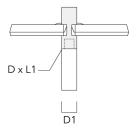


Description	Part ID	C1	C2	C3	D1	D × L1	H1	H2	M1	Weight (lb)
RM1-W	105-9846	14.72	4.17	3.15			6.93	6.10	0.24	2.90





RM2-76 (OD=102) 105-9848 4 3 x 3 2.20



WE-EF LIGHTING USA, LLC

RMC320 LED



Optical Accessories

Light shield

Description	Part ID	Additional information
LS180-[A60]	430-0038	Light shield LS180 to greatly reduce or eliminate light pollution. PA injection moulded component, black matt. Suitable for asymmetric light distribution [A60].
LS180	430-0029	Glare Shield for backlight spill. Glare Shield factory-installed or available as retrofit kit. Suitable for [S60], [S65], [S70], [R65], [P65] lenses. Must be specified at time of ordering.