#### AFL130-WL LED





#### **Description**

Wild-Light. IP66, Class I or Class II. IK08. Marine-grade, die-cast aluminium alloy. 5CE superior corrosion protection including PCS hardware. CCG® Controlled Compression Gasket. Non-reflecting flat safety glass cover, hinged. Integral EC electronic converter in thermally separated compartment. CAD-optimised optics for superior illumination and glare control. OLC® One LED Concept. Factory installed LED circuit board. Wild-Light with Advanced or Motion available on request, must be specified at time of ordering. For further details and available variants see below under additional information - Wild-Light Presentation. The luminaire is factory-sealed and does not need to be opened during installation. Can be used as post top or side entry version. Specification at time of order is recommended.

Spigot  $\varnothing$  76 x 100 mm. Spigot  $\varnothing$  60 x 100 mm or 42 x 100 mm optional available. Must be indicated during order placement.

Contact WE-EF direct or your local WE-EF sales representative for an individual solution designed to precisely meet your needs.

#### **IMPORTANT**

Photometric data legend (for ies-data):

| Weight             | 8.6 kg                                |
|--------------------|---------------------------------------|
| Light distribution | rectangular, side throw [R61]         |
| Light source       | LED-16-32/16W-64W/True<br>Amber-2200K |
| CRI                | NA/70                                 |
| Power supply       | EC                                    |
| LEDs               | 48                                    |
| Rated input power  | 83 W                                  |
| Nominal Lumen (lm) |                                       |
| LED Lumen          | 196.7                                 |
| Total Lumen        | 9440                                  |
| Tj                 | 85                                    |
| Rated lumens (lm)  |                                       |
| LED Lumen          | 162.5                                 |
| Total Lumen        | 7802.1                                |
| Та                 | 25                                    |

#### **AFL130-WL LED**



Part ID (channel I+II - both colour temperatures 1850K (PC Amber) + 2200K / 2200K + 3000K)

Part ID\_1 (channel I - lower colour temperature 1850K (PC Amber) / 2200K only)

Part ID\_2 (channel II - upper colour temperature 2200K / 3000K only)

Photometric data legend (for ldt-data):

Part ID (channel I+II - both colour temperatures 1850K (PC Amber) + 2200K / 2200K + 3000K)

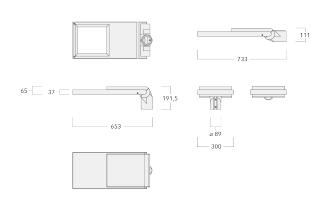
Part ID (channel I - lower colour temperature 1850K (PC Amber) / 2200K only)

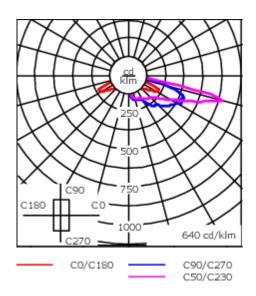
Part ID (channel II - upper colour temperature 2200K / 3000K only)

Photometric files (IES, LDT) for light distributions [S61] [S65] [S66] [S70] [R60] [R61] [P66] [Q66] [A61] with Backlight Shield on request.

#### **AFL130-WL LED**







# **Specifications Material description**

Body Marine-grade, die-cast aluminium alloy

Lens Non-reflective safety glass lens

Colours RAL9004 Signal black

RAL9006 White aluminium
RAL9007 Grey aluminium

Gasket CCG® Controlled Compression Gasket

Fasteners PCS Polymer Coated Stainless Steel Hardware

Ingress protection IP66
Impact resistance IK08
Corrosion resistance 5CE

Windage 0.1956 m<sup>2</sup>

# **Electrical description**

Driver / Ballast Integral EC electronic converter. DALI

Power factor > 0.9

Surge protection In-pole surge protection SP10 device supplied. Please refer to WE-EF installation

instructions for details. Use suffix +A for Integral surge protection.

#### **Additional information**

Lifetime Ta=40° L90B10 > 90000h

#### **WE-EF LIGHTING Pty Ltd**

#### **AFL130-WL LED**



### **Control**

# **R2C** Ready to Connect

| Description                          | Part ID  |
|--------------------------------------|----------|
| R2C Ready to Connect (top)           | 430-0019 |
| R2C Ready to Connect (below)         | 430-0027 |
| R2C Ready to Connect (top and below) | 430-0032 |

#### **AFL130-WL LED**



# **Optical Accessories**

# **Backlight shield**

| Description            | Part ID     | Additional information  |
|------------------------|-------------|---|
| Backlight shield LS180 | 102-0959-48 | BLEDGlare Shield for backlight spill. Suitable for [S65] [R60] lenses.                              |
|                        |             | Glare Shield factory-installed or available as retrofit kit. Must be specified at time of ordering. |



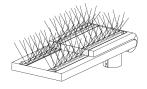
#### **AFL130-WL LED**



# **Mounting Accessories**

#### **Bird deterrent**

| Description       | Part ID  |  |
|-------------------|----------|--|
| Bird deterrent BD | 430-0015 |  |



# **Adaptor**

| <b>-</b>       |          |  |
|----------------|----------|--|
| Description    | Part ID  |  |
| Adaptor AFL100 | 102-0392 |  |

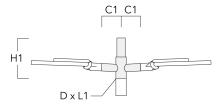


#### **AFL130-WL LED**

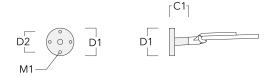


# Wall and pole brackets RE

| Description                  | Part ID  | Additional information | C1  | D1 | D2 | D × L1   | H1  | M1 | Weight (kg) |
|------------------------------|----------|------------------------|-----|----|----|----------|-----|----|-------------|
| RE2-540 Pole bracket, double | 111-0043 |                        | 200 |    |    | 76 x 130 | 550 |    | 5.30        |



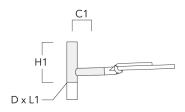
| REN-510 Wall bracket | 111-0084 | 100 220 105 | 12 2.20 |
|----------------------|----------|-------------|---------|
| NEO-340 Wall Diacket | 111-0004 | 100 230 173 | 12 3.20 |



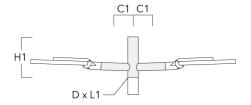
# **AFL130-WL LED**



| Description  | Part ID  | Additional information   | C1  | D1 | D2 | D × L1  | H1  | M1 | Weight (kg) |
|--|----------|--|-----|----|----|---------|-----|----|-------------|
| Pole bracket RE1, single for mounting on AML-A poles | 111-9022 | Mounting brackets. Marine-<br>grade aluminium alloy. 5CE<br>superior corrosion protection<br>including PCS hardware. | 320 |    |    | 76 x 76 | 550 |    | 6.10        |



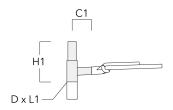
| Pole bracket RE2, double for | 111-9023 | Mounting brackets. Marine-    | 320 | 76 x 76 | 550 | 7.20 |
|------------------------------|----------|-------------------------------|-----|---------|-----|------|
| mounting on AML-A poles      |          | grade aluminium alloy. 5CE    |     |         |     |      |
|                              |          | superior corrosion protection |     |         |     |      |
|                              |          | including PCS hardware.       |     |         |     |      |



#### **AFL130-WL LED**

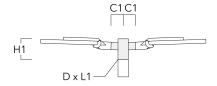


| Description                  | Part ID  | Additional information | C1  | D1 | D2 | D × L1   | H1  | M1 | Weight (kg) |
|------------------------------|----------|------------------------|-----|----|----|----------|-----|----|-------------|
| RF1-540 Pole bracket, single | 111-0042 |                        | 200 |    |    | 76 x 130 | 500 |    | 4 60        |



#### Pole brackets RF

| Description                  | Part ID  | C1  | D × L1  | H1  | Weight (kg) |
|------------------------------|----------|-----|---------|-----|-------------|
| RF2-540 Pole bracket, double | 111-0047 | 200 | 76 x 80 | 200 | 3.30        |

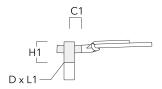


#### **WE-EF LIGHTING Pty Ltd**

#### **AFL130-WL LED**

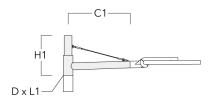


| Description                  | Part ID  | C1  | D × L1  | H1  | Weight (kg) |
|------------------------------|----------|-----|---------|-----|-------------|
| RF1-540 Pole bracket, single | 111-0046 | 200 | 76 x 80 | 200 | 2.60        |



# Wall and pole brackets RX

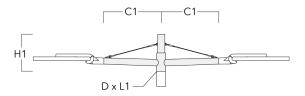
| Description                  | Part ID  | C1   | D1 | D2 | D × L1   | H1  | H2 | M1 | M2 | Weight (kg) |
|------------------------------|----------|------|----|----|----------|-----|----|----|----|-------------|
| RX1-540 Pole bracket, single | 111-0054 | 1000 |    |    | 76 x 130 | 550 |    |    |    | 6.8         |



#### **AFL130-WL LED**



| Description                  | Part ID  | C1   | D1 | D2 | D × L1   | H1  | H2 | M1 | M2 | Weight (kg) |
|------------------------------|----------|------|----|----|----------|-----|----|----|----|-------------|
| RX2-540 Pole bracket, double | 111-0055 | 1000 |    |    | 76 x 130 | 550 |    |    |    | 9.70        |



| RX0-540 Wall bracket | 111-0086 | 1000 140 100 | 450 385 30 12 5.20 |
|----------------------|----------|--------------|--------------------|

