

Description

IP55. Class I. IK10. Marine-grade, die-cast aluminum alloy. 5CE superior corrosion protection including PCS hardware. Silicone CCG® Controlled Compression Gasket. Polycarbonate main lens. CAD-optimized optics for superior illumination and glare control. Integral driver in thermally separated compartment. OLC® One LED Concept. Factory-installed LED circuit board. 0-10V Dimming comes standard with luminaire.

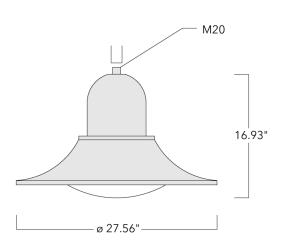
Recommended mounting height 10-20 ft, depending on lamp type selected; brackets to be ordered separately.

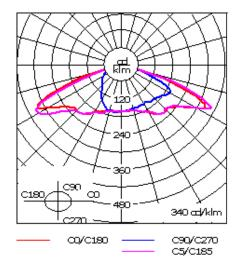
Specify product with 7 Digit product code – Finish Color. Accessories, such as mounting, optical, and electrical, must be specified separately. Example: XXX-XXXX-9004 (Black) + XXX-XXXX (Accessory 1)

For DarkSky compliant configurations of this product, please find the spec sheet and DarkSky certificate in the library.

Weight	28.90 lb
Light distribution	[R65] Type IV Medium
Light source	LED-36/72W / 700 mA - 4000 K
CRI	80
Power supply	electronic gear
BUG	B2 U2 G2
LEDs	36
Rated input power	79 W
Nominal Lumen (lm)	
LED Lumen	310
Total Lumen	11160
Тј	85
Delivered lumens (lm)	
LED Lumen	240.5
Total Lumen	8656.8
Та	25

WE-EF LIGHTING USA, LLC





Specifications Material description

Body	Marine-grade die-cast aluminium alloy
Lens	Polycarbonate lens
Colors	RAL9004 Black
	RAL9007 Grey Metallic
	RAL9016 White
	RAL8019 Dark Bronze
Gasket	Silicone rubber gasket
Fasteners	PCS Polymer Coated Stainless Steel hardware
Ingress protection	IP55
Impact resistance	IK10
Corrosion resistance	5CE
Windage	1.34 ft ²

BSP544 LED



Electrical description

Power supply	Integral [ECG] electronic driver 120V-277V. 0-10V dimmable, to be specified with order.
Driver / Ballast	Integral EC electronic converter
Power factor	> 0.9
Surge protection	Integral 10kV Surge Protector

Additional information

Lifetime	Ta=25°/40° L90B10 > 90000h
BUG Rating	Please see individual Spec Sheets for classification of Backlight, Uplight and Glare.
Listings	ETL, UL-1598, CSA-C22.2#250.0. Suitable for Wet Locations.

BSP544 LED

Mounting Accessories

Wall and pole brackets BA

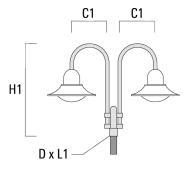
Description	Part ID	C1	D × L1	H1	H2	L	M1	Weight (lb)	С	Н
BA0-580 Wall bracket, single	300-0149	25.00		39.37	5.19		0.35	5.51	635	1000
	Н	1 H2 M1 —	C1							
8A1-580 Pole bracket, single	300-0089	22.83	3 x 3	39.37		2.99		9.92	580	1000
		H1								

WE-EF LIGHTING USA, LLC

410-D Keystone Drive, 15086 Warrendale, PA 15086 - Phone: +1 724 742 0030 customersupport.usa@we-ef.com - https://we-ef.com/us Subject to technical changes and errors. - Generated on 08/15/2025 we-ef

we-ef

Description	Part ID	C1	D × L1	H1	H2	L	M1	Weight (lb)	С	Н
BA2-580 Pole bracket, double	300-0090	26.57	3 x 3	39.37		2.99		18.74	675	1000

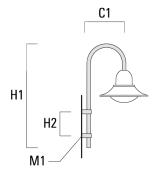


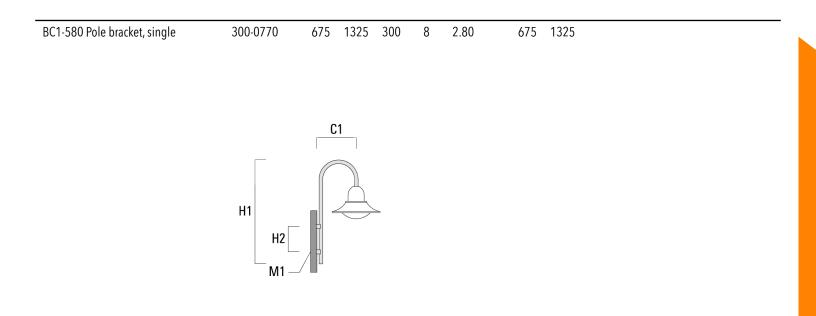
BA3-580 Pole bracket, triple	300-0093	26.57 3 x 3	39.37	2.99	23.15	675 1000	
		C1	C1				
	Н1						
		D x L1	Ĩ				

BSP544 LED

Wall and pole brackets BC

Description	Part ID	C1	H1	H2	M1	Weight (lb)	С	Н
BC0-580 Wall bracket, double	300-0771	635	1325	11.81	8	2.80	635	1325





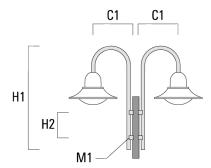
WE-EF LIGHTING USA, LLC 410-D Keystone Drive, 15086 Warrendale, PA 15086 - Phone: +1 724 742 0030 customersupport.usa@we-ef.com - https://we-ef.com/us Subject to technical changes and errors. - Generated on 08/15/2025

we-ef

we-ef

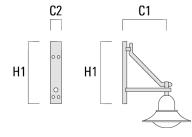
BSP544 LED

Description	Part ID	C1	H1	H2	M1	Weight (lb)	С	Н
BC2-580 Pole bracket, double	300-0769	675	1325	300	8	5.60	675	1325



Wall and pole brackets DA

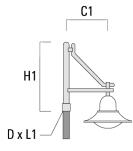
Description	Part ID	C1	C2	D × L1	H1	L	Weight (lb)	С	Н
DA0-750 Wall bracket, single	300-0086	28.35	2.76		37.40		16.09	720	950



WE-EF LIGHTING USA, LLC

we-ef

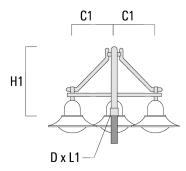
Description	Part ID	C1	C2	D × L1	H1	L	Weight (lb)	С	Н
DA1-750 Pole bracket, single	300-0083	28.35		3 x 5	37.40	2.99	16.09	720	950



0A2-750 Pole bracket, double	300-0084	28.35	3 x 5	37.40	2.99	23.37	720	950	
		C1	C1						
	H1								
	I	$D \times L1 - / -$							

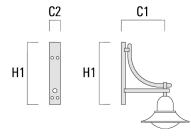
BSP544 LED

Description	Part ID	C1	C2	D × L1	H1	L	Weight (lb)	С	Н
DA3-750 Pole bracket, triple	300-0085	28.35		3 x 5	37.40	2.99	30.64	720	950



Wall and pole brackets DB

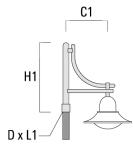
Description	Part ID	C1	C2	D × L1	H1	L	Weight (lb)	С	Н
DB0-750 Wall bracket, single	300-0172	28.35	2.76		37.40		15.65	720	950



WE-EF LIGHTING USA, LLC

we-ef

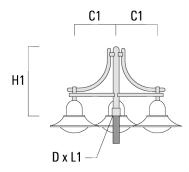
Description	Part ID	C1	C2	D × L1	H1	L	Weight (lb)	С	Н
DB1-750 Pole bracket, single	300-0165	28.35		3 x 5	37.40	2.99	15.65	720	950



DB2-750 Pole bracket, double	300-0168	28.35	3 x 5	37.40	2.99	22.49	720	950	
		04	04						
	_	C1	C1						
	H1								
	I	D x L1 —/							

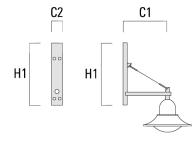
BSP544 LED

Description	Part ID	C1	C2	D × L1	H1	L	Weight (lb)	С	Н
DB3-750 Pole bracket, triple	300-0170	28.35		3 x 5	37.40	2.99	29.32	720	950



Wall and pole brackets DS

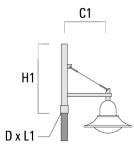
Description	Part ID	C1	C2	D × L1	H1	L	Weight (lb)	С	Н
DS0-750 Wall bracket, single	300-0070	29.53	2.76		27.56		5.73	750	700



WE-EF LIGHTING USA, LLC

we-ef

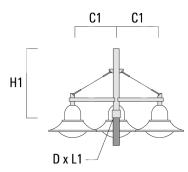
Description	Part ID	C1	C2	D × L1	H1	L	Weight (lb)	С	Η
DS1-750 Pole bracket, single	300-0477	29.53		3 x 5	33.46	2.99	12.13	750	850



DS2-750 Pole bracket, double	300-0765	29.53	3 x 5	33.46	2.99	15.87	750	850	
		C1	C1						
	H1								
	2	$\Rightarrow/$	$ \longrightarrow $						
	[) x L1 —∕							

we-ef

Description	Part ID	C1	C2	D × L1	H1	L	Weight (lb)	С	Н
DS3-750 Pole bracket, triple	300-0766	29.53		3 x 5	33.46	2.99	19.62	750	850



BSP544 LED

Optical Accessories

Light shield

Description	Part ID	Additional information
LS180	430-0029	Glare Shield for backlight spill. Glare Shield factory-installed or available as retrofit kit.
		Suitable for [S60], [S65], [S70], [R65], [P65] lenses. Must be specified at time of ordering.