FLD111 LED #3





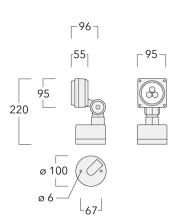
Description

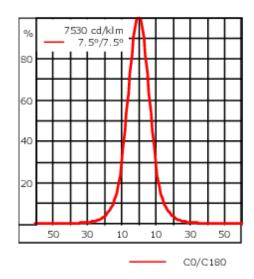
IP66, Class I. IK07. Marine-grade, die-cast aluminium alloy. 5CE superior corrosion protection including PCS hardware. Silicone CCG_R_ Controlled Compression Gasket. Safety glass lens. Integral EC electronic converter in thermally separated compartment. CAD-optimised optics for superior illumination and glare control. OLC_R_ One LED Concept. Factory installed LED circuit board. The luminaire is factory- sealed and does not need to be opened during the installation. Optional 2200 K version available, except version [A20]. To be specified at time of ordering.

Weight	1.60 kg
Light distribution	symmetric, very narrow beam [EE]
Light source	LED-3/6W / 700 mA - 3000 K
CRI	80
Power supply	EC
LEDs	3
Rated input power	7.5 W
•	·
Nominal Lumen (lm)	
Nominal Lumen (lm) LED Lumen	290
	290 870
LED Lumen	
LED Lumen Total Lumen	870
LED Lumen Total Lumen Tj	870
LED Lumen Total Lumen Tj Rated lumens (lm)	870 85

FLD111 LED #3







Specifications Material description

Body Marine-grade, die-cast aluminium alloy

Lens Safety glass lens

Colours RAL9004 Signal black

RAL9006 White aluminium
RAL9007 Grey aluminium

Gasket Silicone CCG® Controlled Compression Gasket

Fasteners PCS Polymer Coated Stainless Steel Hardware (unpainted)

Ingress protection IP66
Impact resistance IK07

Corrosion resistance 5CE+Primer

Electrical description

Power supply 230V / 50 Hz

Driver / Ballast Integral EC electronic converter in thermally-separated compartment

Additional information

Lifetime	Ta=40° L90B10 > 90000h
Warranty	The product is supplied with 10-year warranty. Please refer to the LED Warranty Statement located on www.we-ef.com for further details.

WE-EF LIGHTING Pty Ltd

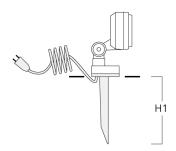
FLD111 LED #3



Mounting Accessories

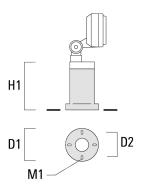
Ground spike EF

Description	Part ID	H1	Weight (kg)
Ground spike EF1-2/M5 for FLD100	145-9196	270	1.00



Short post EM

Des	cription	Part ID	D1	D2	H1	M1	Weight (kg)
Sho	ort post EM1-2/M5	145-9200	160	130	200	9	1.10

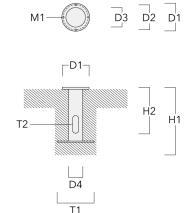


FLD111 LED #3



Planted root

Description	Part ID	D1	D2	D3	D4	H1	H2	M1	T1	T2	Weight (kg)
Planted root ESV4	300-0461-AP	150	130	60	89	400	350	8	200	50 x 100	3.85



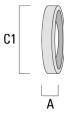
FLD111 LED #3



Optical Accessories

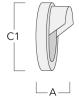
Optical Adaptor

Description	Part ID	A C	1
External optical adaptor EA	145-9830	53 9	1



Glare shield

Des	Description	Part ID	Α	C1
Gla	Glare shield ES	145-9831	53	91

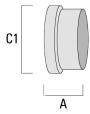


FLD111 LED #3



Snoot

Description	Part ID	A C1	
Snoot ET	145-9832	53 91	



Linear spread lens

Description	Part ID	C1
EO-180-FLD111-LED	145-9833	68



FLD111 LED #3



Surface wash lens

Description	Part ID	C1	
EO-360-FLD111-LED	145-9834	68	



Wallwash lens

Description P	C1
Wallwash lens IO-20 1	71

