#### FLC131 LED - Wall bracket





#### **Description**

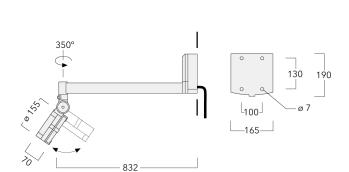
IP66, Class I. IK07. Marine-grade, all-aluminium construction. 5CE superior corrosion protection + primer including PCS hardware. Safety glass lens. Silicone CCG® Controlled Compression Gasket. Luminaire is factory-sealed and does not need to be opened during installation. Integral EC electronic converter in thermally-separated compartment. Advanced thermal management protects LEDs while optimising lumens output. CAD-optimised optics for superior illumination and glare control. OLC® One LED Concept. Two cable entries.

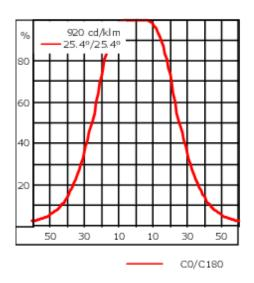
Knuckle permits  $350^{\circ}$  horizontal and  $180^{\circ}$  vertical aiming of optics.

Weight	4.50 kg		
Light distribution	symmetric, wide beam [B]		
Light source	LED-12/24W / 700 mA - 3000 K		
CRI	80		
Power supply	EC		
LEDs	12		
Rated input power	27 W		
Nominal Lumen (Im)			
LED Lumen	290		
Total Lumen	3480		
Tj	85		
Rated lumens (lm)			
LED Lumen	225.8		
Total Lumen	2709.2		
Та	25		

#### FLC131 LED - Wall bracket







# **Specifications Material description**

Body Marine-grade, die-cast aluminium alloy

Lens Safety glass lens

Colours RAL9004 Signal black

RAL9006 White aluminium
RAL9007 Grey aluminium

Gasket Silicone CCG® Controlled Compression Gasket

Fasteners PCS Polymer Coated Stainless Steel Hardware (unpainted)

Ingress protection IP66
Impact resistance IK07

Corrosion resistance 5CE+Primer

# **Electrical description**

Power supply 230V / 50 Hz

Driver / Ballast Integral EC electronic converter in thermally-separated compartment

#### Additional information

Lifetime	Ta=40° L90B10 > 90000h
Warranty	The product is supplied with 10-year warranty. Please refer to the LED Warranty Statement located on www.we-ef.com for further details.

#### **WE-EF LIGHTING Pty Ltd**

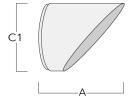
#### FLC131 LED - Wall bracket



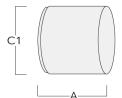
# **Optical Accessories**

# Glare shield

Description	Part ID A
are shield ES	146-0156 110



#### **Snoot**








#### **Surface wash lens**

Description	Part ID	C1
10-360	146-0419	110



# **Linear louvre**

Description	Part ID	C1
Linear louvre IL	146-9055	110







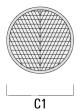
# **Linear spread lens**

Description	Part ID	C1
IO-180-FLC131-LED	146-0418	110



# Wallwash lens

Description Part ID
-WW-FLC131-LED 185-7029

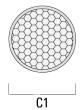


# FLC131 LED - Wall bracket



# **Honeycomb louvre**

Description	Part ID	C1		
IW-FLC131-LED	146-0625	110		



# FLC131 LED - Wall bracket



### **Control**

#### **DALI** interface

Description	Part ID	Additional information
DALI interface 430-0013		DALI variant. The luminaire is equipped with a DT6 Dali driver (Dali 2.0).
		Dali 2.0
		-Application controllers and Input devices defined
		-Single-masters and multi-masters allowed
		-Event priorities defined
		-Separate addressing & grouping from control gear
		Note: Mixing Dali 1 and Dali 2.0 drivers can cause problems because the addressing and the command scope has changed!