FLC141 LED - Wall bracket





Description

IP66, Class I. IK07. Marine-grade, all-aluminium construction. 5CE superior corrosion protection + primer including PCS hardware. Safety glass lens. Silicone CCG® Controlled Compression Gasket. Luminaire is factory-sealed and does not need to be opened during installation. Integral EC electronic converter in thermally-separated compartment. Advanced thermal management protects LEDs while optimising lumens output. CAD-optimised optics for superior illumination and glare control. OLC® One LED Concept. Two cable entries.

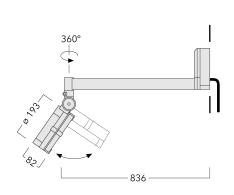
Knuckle permits 350° horizontal and 180° vertical aiming of optics.

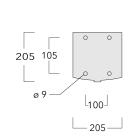
2700 K option available on request.

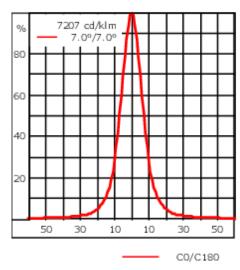
Weight	5.80 kg
Light distribution	symmetric, very narrow beam [EE]
Light source	LED-24/48W / 700 mA - 4000 K
CRI	80
Power supply	EC
LEDs	24
Rated input power	54 W
Nominal Lumen (lm)	
LED Lumen	310
Total Lumen	7440
_Tj	85
Rated lumens (lm)	
LED Lumen	266.6
Total Lumen	6398.9
Та	25

FLC141 LED - Wall bracket









Specifications Material description

Body Marine-grade, die-cast aluminium alloy

Lens Safety glass lens

Colours RAL9004 Signal black

RAL9006 White aluminium
RAL9007 Grey aluminium

Gasket Silicone CCG® Controlled Compression Gasket

Fasteners PCS Polymer Coated Stainless Steel Hardware (unpainted)

Ingress protection IP66
Impact resistance IK07

Corrosion resistance 5CE+Primer

Electrical description

Power supply 230V / 50 Hz

Driver / Ballast Integral EC electronic converter in thermally-separated compartment

Additional information

Lifetime	Ta=40° L90B10 > 90000h
Warranty	The product is supplied with 10-year warranty. Please refer to the LED Warranty Statement located on www.we-ef.com for further details.

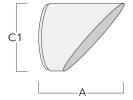
FLC141 LED - Wall bracket

we-ef

Optical Accessories

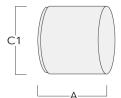
Glare shield

Description	Part ID A	C1
Glare shield ES	146-0229 1	20 145



Snoot

Description	Part ID A	C1
Snoot ET	146-0398 120	145





we-ef

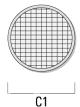
Linear spread lens

Description	Part ID	C1	
IO-180-FLC141-LED	146-0439	145	



Surface wash lens

escription Part ID	C1
-360-FLC141-LED 146-9950	145

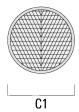






Wallwash lens

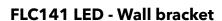
Description	Part ID	C1
IO-20-WW-FLC141-LED	146-0646	145



Linear louvre

ription	Part ID	C1
ar louvre II for FIC141 LFD	146-9056	145

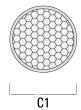






Honeycomb louvre

Description	Part ID	C1
IW-FLC141-LED	146-0626	145



FLC141 LED - Wall bracket



Control

DALI interface

Description	Part ID	Additional information
DALI interface	DALI interface 430-0013	DALI variant. The luminaire is equipped with a DT6 Dali driver (Dali 2.0).
		Dali 2.0
		-Application controllers and Input devices defined
		-Single-masters and multi-masters allowed
		-Event priorities defined
		-Separate addressing & grouping from control gear
		Note: Mixing Dali 1 and Dali 2.0 drivers can cause problems because the addressing and the command scope has changed!