ETC109 LED





Description

IP68 (up to 10m), 12V/Class III. IK09. Stainless steel construction including PCS hardware. Silicone rubber gasket. Safety glass lens. Luminaire can be driven over at low speed. Factory-sealed termination chamber complete with cable gland and 1.5 m of flexible PVC free cable. IP68 in-line connector facilitates easy removal for off-site lamp replacement.

Factory installed circuit board in either white, red, green, blue or RGB. LED boards can be easily removed for upgrading.

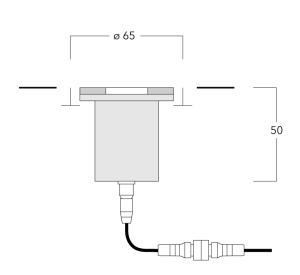
Luminaire requires installation blockout. To be ordered separately.

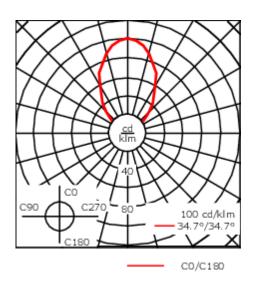
Use in freshwater is allowed. The use in contaminated water, salt water/sea water or swimming pools is not permitted.

Weight	0.50 kg
Light distribution	symmetric, diffused distribution
Light source	LED-4/0,5W - red
CRI	22
LEDs	4
Rated input power	0.8 W
Nominal Lumen (lm)	
LED Lumen	4.7
Total Lumen	18.6
Tj	25
Rated lumens (lm)	
LED Lumen	0.7
Total Lumen	2.9
Та	25

ETC109 LED







Specifications Material description

Body Stainless steel construcion

Lens Safety glass lens; max. load 5 tonnes

Colours Stainless Steel

Gasket Silicone rubber gasket

Fasteners PCS polymer coated stainless steel

Ingress protection IP68 up to 10 m

Impact resistance IK09

Electrical description

Driver / Ballast EC electronic converter required. To be ordered separately.

Surge protection 1/2 kV (optional SP10)

Additional information

Lifetime Ta=25° L90B10 > 90000h

Energy efficiency class E (Light source)

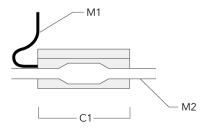
ETC109 LED



Electrical Accessories

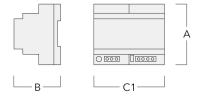
Sealable junction box

Description	Part ID	C1	M1	M2
Sealable junction box SJB130	185-1624	146	Ø 10	Ø 12 - 19



Main converter

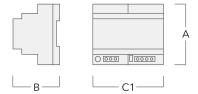
Descrip		Part ID	А	В	C1
Transfor	sformer DC 12 V/12 W	400-0302	89	59	54



ETC109 LED



Description	Part ID	Α	В	C1
Transformer DC 12 V/48 W	400-0309	89	59	72



ETC109 LED



Mounting Accessories

Installation cover

Description	Part ID	C1
Installation cover BE	185-1850	65



Installation blockout

Description	Part ID	D1	D2	H1	Weight (kg)	D	Н
Blockout, Plastic	185-1855	65	95	120	0.30	65/95	120

