# we-ef

#### ETC330-GB LED



#### **Description**

IP69K. Class I. IK10+. Stainless steel construction. PCS hardware. Optional with Anti-Slip ceramic Coating ASC to DIN 51130 (Trip Classification 10) available on request. Silicone CCG® Controlled Compression Gasket. Safety glass lens; max load 5.5 tons (11,000 lbs). Luminaire can be driven over at low speed. Factory-sealed termination chamber complete with cable gland and 3 ft of flexible PVC-free, gel-impregnated anti-wicking cable. CAD-optimized optics for superior illumination and glare control. Integral driver in thermally separated compartment. OLC® One LED Concept. Factory-installed LED circuit board. Gimbal mounted, 360° rotatable and 30° tiltable. 'No tool' removable gear/lens tray.

The concrete-pour installation blockout is supplied as standard with luminaire.

Specify product with 7 Digit product code - Finish Color. Accessories, such as mounting, optical, and electrical, must be specified separately.

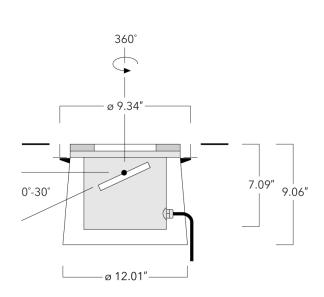
Example: XXX-XXXX-9004 (Black)

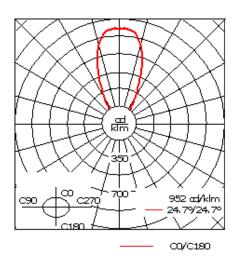
+ XXX-XXXX (Accessory 1)

15.00 lb
symmetric, wide beam [W]
LED-12/12W / 350 mA - 3000 K
80
electronic gear
12
13.9 W
155
1860
85
117.2
1406.2
25

#### ETC330-GB LED







# **Specifications**

### **Material description**

Body Luminaire body constructed of deep drawn stainless steel. Outer housing composite material.

Lens 5/8" thick clear tempered glass lens. Max. load 5 tonnes.

Colors Stainless Steel

Gasket Silicone rubber gasket

Fasteners PCS polymer coated stainless steel

Ingress protection IP69K - HIGHEST PROTECTION RATING AVAILABLE

Impact resistance IK10+
Corrosion resistance 5CE

### **Electrical description**

Power supply Integral [ECG] electronic driver 120V-277V. 0-10V dimmable, to be specified with order.

Driver / Ballast Integral EC electronic converter

Termination Factory sealed termination chamber

Power factor > 0.9

#### **WE-EF LIGHTING USA, LLC**





### **Additional information**

Lifetime	Ta=25°/40° L90B10 > 90000h
Dimming	0-10V available in request. Must be factory fitted.
Listinas	ETL, UL-1598, CSA-C22,2#250.0, Suitable for Wet Locations.

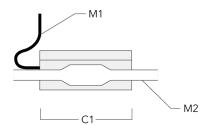
#### ETC330-GB LED



### **Electrical Accessories**

## Sealable junction box

Description	Part ID	C1	M1	M2
Sealable junction box SJB 130	185-1624	5.75	Ø 0.39	Ø 0.47 - 0.75



### ETC330-GB LED



# **Optical Accessories**

## **Linear spread lens**

Description	Part ID	C1
IO-180 ETC130/330-GB LED	185-2632	3.94






# we-ef

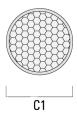
## **Softening Lens**

Description	Part ID	C1
IO-360-ETC130-GB-LED	185-2866	3.86



# Honeycomb louvre

escription Part ID	C1
V-ETC130/330-GB-LED 185-2870	3.86



#### **WE-EF LIGHTING USA, LLC**





### **ASC Lens**

Description	Part ID	C1
ETC330 ASC Lens	185-6901	6.26

