#### ETC320-GB LED





#### **Description**

IP67. IK10+. Stainless steel construction including PCS hardware. Safety glass lens, max. load 5 tonnes. Luminaire can be driven over at low speed. Silicone rubber gasket. Anti-wick technology, equipped with a cable gland and 0.5 meters of flexible, PVC-free cable.

Integral EC electronic converter. Advanced thermal management protects LEDs while optimising lumens output. Removable LED boards for upgrading. CAD-optimised optics for superior illumination and glare control. OLC® One LED Concept. 20° tiltable and 355° rotatable. 1-10 V analogue dimming or DALI interface (6 W luminaires only) available on request.

Luminaire installation blockout and sealable junction box included in supply.

2700 K option available on request.

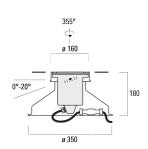
ASC Anti Slip Coating on request.

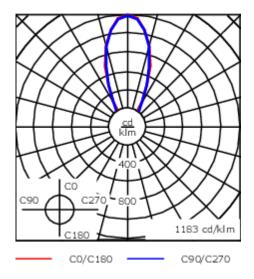
IMPORTANT! Inground blockouts must be installed with effective drainage, watch <strong><a href="https://vimeo.com/672613058">here.</a></strong>

Weight	4.00 kg	
Light distribution	symmetric, medium beam [M]	
Light source	LED-3/6W / 700 mA - 3000 K	
CRI	80	
Power supply	EC	
LEDs	3	
Rated input power	7.5 W	
Nominal Lumen (Im)		
LED Lumen	290	
Total Lumen	870	
Tj	85	
Rated lumens (lm)		
LED Lumen	212.4	
Total Lumen	637.2	
Та	25	

#### ETC320-GB LED







# **Specifications Material description**

Body Stainless steel construction

Lens Safety glass lens, max. load 5 tonnes

Colours Stainless Steel

Gasket Silicone rubber gasket

Fasteners PCS Polymer Coated Stainless Steel Hardware (unpainted)

Ingress protection IP67
Impact resistance IK10+

#### **Electrical description**

Power supply 230V / 50 Hz

Driver / Ballast Integral EC electronic converter

Termination Junction box supplied

#### **Additional information**

Warranty	The product is supplied with 10-year warranty. Please refer to the LED Warranty Statement
	located on www.we-ef.com for further details. Warranty void if installed without proper
	drainage.

#### ETC320-GB LED



# **Mounting Accessories**

## **Installation cover**

Description	Part ID	C1
Installation cover BE	185-0796	160



#### ETC320-GB LED



# **Optical Accessories**

## **Honeycomb louvre**

Description	Part ID	C1
Honeycomb Louvre	185-2869	60



## **Linear spread lens**

Description	Part ID	C1
Linear spread ler	180 185-9612	60




#### ETC320-GB LED



#### **Surface wash lens**

Description	Part ID	C1
Flood lens IO-360	185-9613	60



## **Linear louvre**

Description	Part ID	Additional information	C1
Linear louvre IL for 120-GB LED	185-9614	ETC320	60



#### ETC320-GB LED



## **Colour filter**

Description	Part ID	
Colour filter IF	on request	

