#### ZFT430 LED





#### **Description**

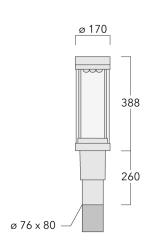
IP66, Class I. Class II on request. IK09. Marine-grade, die-cast aluminium alloy. 5CE superior corrosion protection including PCS hardware. Silicone CCG® Controlled Compression Gasket. PMMA main lens. Integral EC electronic converter in thermally separated compartment. DALI. CAD-optimised OLC® One LED Concept optics for superior illumination and glare control. Factory installed LED circuit board. The luminaire is factory-sealed and does not need to be opened during installation.

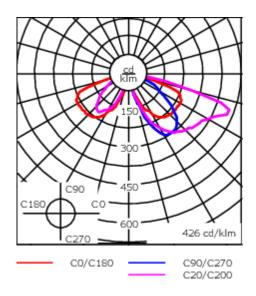
Optional 2200 K version available. To be specified at time of ordering.

Weight	5.50 kg
Light distribution	asymmetric, side throw beam [S65]
Light source	LED-9/18W / 700 mA - 4000 K
CRI	80
Power supply	EC
LEDs	9
Rated input power	20 W
Nominal Lumen (lm)	
LED Lumen	310
Total Lumen	2790
Tj	85
Rated lumens (lm)	
LED Lumen	253.1
Total Lumen	2278.2
Ta	25

#### ZFT430 LED







## **Specifications Material description**

Body Marine-grade, die-cast aluminium alloy

**PMMA** Lens

Colours RAL9004 Signal black

RAL9006 White aluminium

RAL9007 Grey aluminium

RAL7016 Anthracite grey

RAL9016 Traffic white

Gasket Silicone CCG® Controlled Compression Gasket

**Fasteners** PCS Polymer Coated Stainless Steel Hardware

IP66 Ingress protection Impact resistance IK09 Corrosion resistance 5CE

 $0.104 \text{ m}^2$ Windage

### **Electrical description**

220-240V / 50-60 Hz Power supply

Driver / Ballast Integral EC electronic converter. DALI

Power factor

Surge protection 6/6 kV (optional SP10)

#### **Fagerhult Lighting Ltd**

## 115-1292

#### ZFT430 LED



### **Additional information**

Lifetime  $Ta=25^{\circ} L90B10 > 90000h$ 

## 115-1292

#### ZFT430 LED



### **Control**

# **Eco Step Dim® Basic**

Description	Part ID
Eco Step Dim® Basic LED	430-0001

## **Eco Step Dim® Advanced**

Description	Part ID
Eco Step Dim® Advanced LED	430-0002

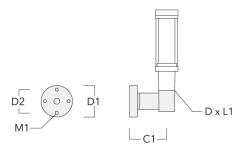
### **ZFT430 LED**



# **Mounting Accessories**

## Wall and pole brackets RZ

Description	Part ID	C1	D1	D2	D × L1	M1	Weight (kg)
RZO-400 Wall bracket, single	115-1324	277	231	195	76 x 80	12	3.50



RZ2-400 Pole bracket, double	115-1323	258	76 x 100	4.90
------------------------------	----------	-----	----------	------

