#### **ZFT460 LED**





#### **Description**

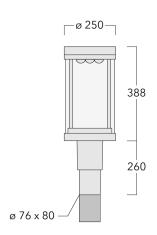
IP66, Class I. Class II on request. IK08. Marine-grade, die-cast aluminium alloy. 5CE superior corrosion protection including PCS hardware. Silicone CCG® Controlled Compression Gasket. PMMA main lens. Integral EC electronic converter in thermally separated compartment. DALI. CAD- optimised OLC® One LED Concept optics for superior illumination and glare control. Factory installed LED circuit board. The luminaire is factory-sealed and does not need to be opened during installation.

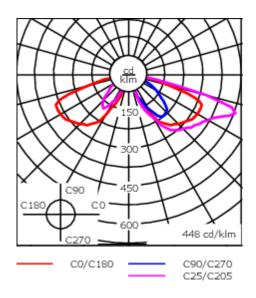
Optional 2200 K version available. To be specified at time of ordering.

Weight	8.50 kg			
Light distribution	asymmetric, side throw beam [S65]			
Light source	LED-18/54W / 1050 mA - 3000 K			
CRI	80			
Power supply	EC			
LEDs	18			
Rated input power	59 W			
Nominal Lumen (lm)				
LED Lumen	430			
Total Lumen	7740			
Tj	85			
Rated lumens (lm)				
LED Lumen	366.4			
Total Lumen	6595.9			
Та	25			

#### **ZFT460 LED**







## **Specifications Material description**

Body Marine-grade, die-cast aluminium alloy

**PMMA** Lens

Colours RAL9004 Signal black

RAL9006 White aluminium

RAL9007 Grey aluminium

RAL7016 Anthracite grey

RAL9016 Traffic white

Gasket Silicone CCG® Controlled Compression Gasket

**Fasteners** PCS Polymer Coated Stainless Steel Hardware

IP66 Ingress protection Impact resistance **IK08** Corrosion resistance 5CE

 $0.162 \text{ m}^2$ Windage

### **Electrical description**

220-240V / 50-60 Hz Power supply

Driver / Ballast Integral EC electronic converter. DALI

Power factor

Surge protection 6/6 kV (optional SP10)

#### **Fagerhult Lighting Ltd**

### 115-1351

#### **ZFT460 LED**



### **Additional information**

Lifetime  $Ta=25^{\circ} L90B10 > 90000h$ 

### 115-1351

### **ZFT460 LED**



### **Control**

# **Eco Step Dim® Basic**

Description	Part ID
Eco Step Dim® Basic LED	430-0001

### **Eco Step Dim® Advanced**

Description	Part ID
Eco Step Dim® Advanced LED	430-0002

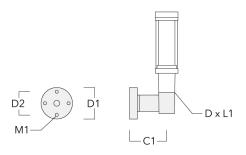
### **ZFT460 LED**



# **Mounting Accessories**

### Wall and pole brackets RZ

Description	Part ID	C1	D1	D2	D × L1	M1	Weight (kg)
RZO-400 Wall bracket, single	115-1324	277	231	195	76 x 80	12	3.50



RZ2-400 Pole bracket, double 115-1323 258 76 x 100 4.90

