ETV120 LED



#### **Description**

IP67\*, Class I. Class II on request. IK08. Marine-grade all aluminium construction. Anodized aluminium extrusion. PCS hardware. Silicone rubber gasket. Safety glass lens. Luminaire can be driven over at low speed, without accelerating or turning, by vehicles with air-filled tyres, at a weight up to 5 tonnes per wheel. Max. static load, 3 tonnes (according to DIN EN 60598-2-13). Factorysealed termination chamber complete with cable gland and 0.5 m of flexible cable, including sealable junction box SJB. Linear PMMA LED lens. Factory installed LED circuit board. LED board can be easily removed for upgrading. Luminaire is factory sealed and does not need to be opened during installation. Integral electronic converter with DALI interface in thermally-separated compartment. Luminaires with [LB/IW] [LM/IW] and [LE/IW] light distribution are supplied with honeycomb shield IW to reduce stray light.

Optional 2200 K version available. To be specified at time of ordering.

Eco Step Dim® on request.

The optional installation blockout is recommended for mounting. To be ordered separately.

Weight	4.60 kg
Light distribution	asymmetric linear, wallwash [LA10]
Light source	LED-32/20W / 225 mA - 3000 K
CRI	80
Power supply	EC
LEDs	32
Rated input power	23.5 W
Nominal Lumen (lm)	
LED Lumen	90
Total Lumen	2880
Tj	85
Rated lumens (lm)	
LED Lumen	64.1
Total Lumen	2049.8
Та	25

#### **WE-EF LEUCHTEN GmbH**

## ETV120 LED


we-ef

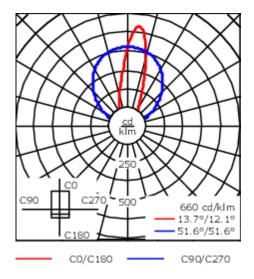
The luminaire is not suitable for permanent underwater operation and must be switched off in the event of flooding.

\* Additionally tested to IP66, IP67, IP68 0.1 bar 3h, up to 1 m depth according to DIN EN 60598 and IP69K/80° according to DIN EN 60529.

#### ETV120 LED







# **Specifications**

## **Material description**

Body Marine-grade all aluminium construction. Anodized aluminium extrusion.

Lens Safety glass lens

Colours

Gasket Silicone rubber gasket

Fasteners PCS polymer coated stainless steel

Ingress protection IP67
Impact resistance IK08

## **Electrical description**

Power supply 220-240V / 50-60 Hz

Driver / Ballast DALI
Power factor > 0.9
Surge protection 1/2 kV

## **Additional information**

Lifetime Ta=25° L90B10 > 90000h

Energy efficiency class D (Light source)

#### **WE-EF LEUCHTEN GmbH**

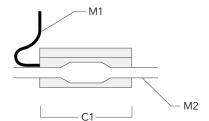
## ETV120 LED



## **Electrical Accessories**

# **Sealable junction box**

Description	Part ID	C1	M1	M2
Sealable junction box SJB130	185-1624	146	Ø 10	Ø 12 - 19



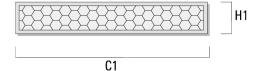
## ETV120 LED



# **Optical Accessories**

## **Honeycomb louvre**

Description	Part ID C1
V for ETV120	186-0294 598



## ETV120 LED

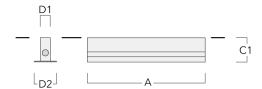


# **Mounting Accessories**

# Installation blockout, Type I

Description	Part ID	А	C1	D1	D2	Weight (kg)
BEV120-I-1/627 (1 luminaire)	186-0306	675	160	55	120	3.40





## ETV120 LED



Description	Part ID	А	C1	D1	D2	Weight (kg)
BEV120-I-3/627 (3 luminaires)	186-0308	1933	160	55	120	9.10



BEV120-I-4/627 (	4 luminaires	186-0309	2562	160	55	120	12
	T IUIIIIIIIIIIU	100 030 /	2302	100	JJ	120	14



#### **WE-EF LEUCHTEN GmbH**