#### Description

IP67\*, Class I. Class II on request. IK08. Marine-grade all aluminium construction. Anodized aluminium extrusion. PCS hardware. Silicone rubber gasket. Safety glass lens. Luminaire can be driven over at low speed, without accelerating or turning, by vehicles with air-filled tyres, at a weight up to 5 tonnes per wheel. Max. static load, 3 tonnes (according to DIN EN 60598-2-13). Factorysealed termination chamber complete with cable gland and 0.5 m of flexible cable, including sealable junction box SJB. Linear PMMA LED lens. Factory installed LED circuit board. LED board can be easily removed for upgrading. Luminaire is factory sealed and does not need to be opened during installation. Integral electronic converter with DALI interface in thermally-separated compartment. Luminaires with [LB/IW] [LM/IW] and [LE/IW] light distribution are supplied with honeycomb shield IW to reduce stray light.

Optional 2200 K version available. To be specified at time of ordering.

Eco Step Dim<sup>®</sup> on request.

The optional installation blockout is recommended for mounting. To be ordered separately.

#### 6.00 kg Weight Light distribution symmetric linear, medium beam [LM] Light source LED-48/30W / 225 mA - 4000 K CRI 80 Power supply EC LEDs 48 33.5 W Rated input power Nominal Lumen (Im) LED Lumen 90 Total Lumen 4320 Τi 85 Rated lumens (Im) LED Lumen 66.9 3210.6 Total Lumen 25 Ta

#### WE-EF LEUCHTEN GmbH

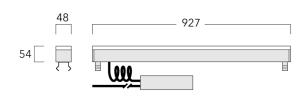
Töpinger Straße 16, 29646 Bispingen, Germany - Phone: +49 5194 909-0 info@we-ef.com - https://we-ef.com Subject to technical changes and errors. - Generated on 16/08/2025

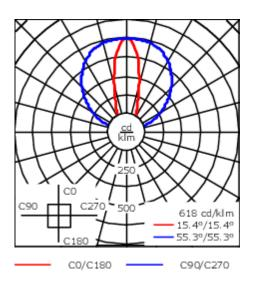
## ETV130 LED

The luminaire is not suitable for permanent underwater operation and must be switched off in the event of flood-ing.

\* Additionally tested to IP66, IP67, IP68 0.1 bar 3h, up to 1 m depth according to DIN EN 60598 and IP69K/80° according to DIN EN 60529.

# we-ef





# Specifications Material description

Body	Marine-grade all aluminium construction. Anodized aluminium extrusion.
Lens	Safety glass lens
Colours	
Gasket	Silicone rubber gasket
Fasteners	PCS polymer coated stainless steel
Ingress protection	IP67
Impact resistance	IK08

#### **Electrical description**

Driver / BallastDALIPower factor> 0.9	
Power factor > 0.9	
Surge protection 1/2 kV	

# Additional information

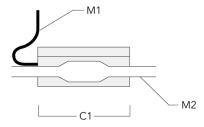
Lifetime	Ta=25° L90B10 > 90000h
Energy efficiency class	D (Light source)

ETV130 LED

## **Electrical Accessories**

#### Sealable junction box

Description	Part ID	C1	M1	M2
Sealable junction box SJB130	185-1624	146	Ø 10	Ø 12 - 19



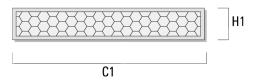
ETV130 LED

# we-ef

# **Optical Accessories**

#### Honeycomb louvre


Description	Part ID	C1	H1
IW for ETV130	186-0295	898	30



ETV130 LED

#### **Mounting Accessories**

#### Installation blockout, Type I



we-ef

# we-ef

### ETV130 LED

Description	Part ID	А	C1	D1	D2	Weight (kg)
BEV130-I-3/927 (3 luminaires)	186-0312	2833	160	55	120	13.20



BEV130-I-4/927 (4 luminaires) 186-0313 3762 160 55 120 17.50

