ETV140 LED



Description

IP67, Class I. IK08. Marine-grade all aluminium construction. Anodized aluminium extrusion. PCS hardware. Silicone rubber gasket. Safety glass lens. Luminaire can be driven over at low speed, without accelerating or turning, by vehicles with air-filled tyres, at a weight up to 5 tonnes per wheel. Max. static load, 3 tonnes (according to DIN EN 60598-2-13). Factory-sealed termination chamber complete with cable gland and 0.5 m of flexible cable. Linear PMMA LED lens. Factory installed LED circuit board. LED boards can be easily removed for upgrading. Luminaire is factory sealed and does not need to be opened during installation. Integral electronic converter with DALI interface in thermally-separated compartment. Optional 2200 K version available. To be specified at time of ordering.


The optional installation blockout is recommended for mounting. To be ordered separately.

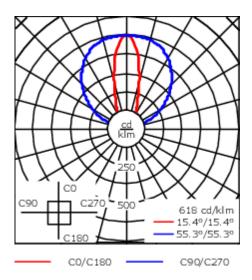
IMPORTANT! Inground blockouts must be installed with effective drainage, watch here.

Weight	7.50 kg
Light distribution	symmetric linear, medium beam [LM]
Light source	LED-64/40W / 225 mA - 3000 K
CRI	80
Power supply	EC
LEDs	64
Rated input power	44 W
Nominal Lumen (lm)	
LED Lumen	90
Total Lumen	5760
Tj	85
Rated lumens (lm)	
LED Lumen	66.9
Total Lumen	4280.8
Та	25

ETV140 LED







Specifications Material description

Body Marine-grade all aluminium construction. Anodized aluminium extrusion.

Safety glass lens Lens

Colours

Gasket Silicone rubber gasket

PCS Polymer Coated Stainless Steel Hardware (unpainted) **Fasteners**

Ingress protection IP67 IK08 Impact resistance

Electrical description

230V / 50 Hz Power supply

Driver / Ballast Integral electronic converter with DALI interface in thermally-separated compartment

Power factor

Additional information

Lifetime	Ta=40° L90B10 > 90000h
Warranty	The product is supplied with 10-year warranty. Please refer to the LED Warranty Statement located on www.we-ef.com for further details. Warranty void if installed without proper drainage.

WE-EF LIGHTING Pty Ltd

186-0269

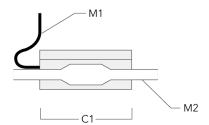
ETV140 LED



Electrical Accessories

Sealable junction box

Description	Part ID	C1	M1	M2
Sealable junction box SJB130	185-1624	146	Ø 10	Ø 12 - 19



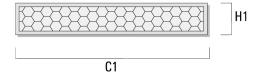
186-0269

ETV140 LED



Optical Accessories

Honeycomb louvre



ETV140 LED



Mounting Accessories

Installation blockout, Type I

Description	Part ID	А	C1	D1	D2	Weight (kg)
BEV140-I-1/1227 (1 luminaire)	186-0314	1275	160	55	120	6.10



BEV140-I-2/1227	(2 luminaires) 186-0315	2504	160	55	120	11.70



186-0269

ETV140 LED



Description	Part ID	А	C1	D1	D2	Weight (kg)
BFV140-I-3/1227 (3 luminaires)	186-0316	3733	160	55	120	17.40



BEV140-I-4/1227 (4 luminaires) 186-0317 4962 160 55 120 23

