#### FLC141 LED - Wall bracket





#### **Description**

IP66, Class I. IK07. Marine-grade, all-aluminium construction. 5CE superior corrosion protection + primer including PCS hardware. Safety glass lens. Silicone CCG® Controlled Compression Gasket. Luminaire is factory-sealed and does not need to be opened during installation. Integral EC electronic converter in thermally-separated compartment. Advanced thermal management protects LEDs while optimising lumens output. CAD-optimised optics for superior illumination and glare control. OLC® One LED Concept. Two cable entries.

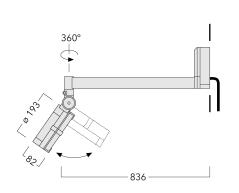
Knuckle permits  $350^\circ$  horizontal and  $180^\circ$  vertical aiming of optics.

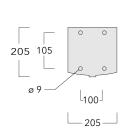
2700 K option available on request.

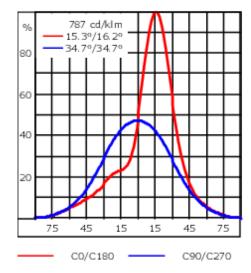
Weight	5.80 kg
Light distribution	wallwash
Light source	LED-24/48W / 700 mA - 3000 K
CRI	80
Power supply	EC
LEDs	24
Rated input power	54 W
Nominal Lumen (lm)	
LED Lumen	290
Total Lumen	6960
Tj	85
Rated lumens (lm)	
LED Lumen	202.2
Total Lumen	4851.9
Та	25

#### FLC141 LED - Wall bracket









# **Specifications Material description**

Body Marine-grade, die-cast aluminium alloy

Lens Safety glass lens

Colours RAL9004 Signal black

RAL9006 White aluminium
RAL9007 Grey aluminium

Gasket Silicone CCG® Controlled Compression Gasket

Fasteners PCS Polymer Coated Stainless Steel Hardware (unpainted)

Ingress protection IP66
Impact resistance IK07

Corrosion resistance 5CE+Primer

# **Electrical description**

Power supply 230V / 50 Hz

Driver / Ballast Integral EC electronic converter in thermally-separated compartment

#### Additional information

Lifetime	Ta=40° L90B10 > 90000h
Warranty	The product is supplied with 10-year warranty. Please refer to the LED Warranty Statement located on www.we-ef.com for further details.

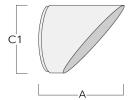
# FLC141 LED - Wall bracket

# we-ef

# **Optical Accessories**

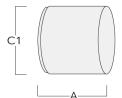
#### Glare shield

Description	Part ID A	C1
Glare shield ES	146-0229 120	145



#### **Snoot**

Description	on Part ID	А	C1
Snoot ET	146-0398	120	145





#### FLC141 LED - Wall bracket

## **Linear spread lens**

Description	Part ID	C1
IO-180-FLC141-LED	146-0439	145



# **Surface wash lens**

Description	Part ID	C1
10-360-FLC141-LED	146-9950	145

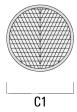




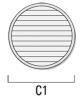
#### FLC141 LED - Wall bracket

#### Wallwash lens

Description	Part ID	C1
IO-20-WW-FLC141-LED	146-0646	145



# **Linear louvre**

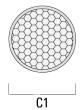




#### FLC141 LED - Wall bracket

# **Honeycomb louvre**

Description	Part ID	C1
IW-FLC141-LED	146-0626	145







#### **Control**

#### **DALI** interface

Description	Part ID	Additional information
DALI interface	430-0013	DALI variant. The luminaire is equipped with a DT6 Dali driver (Dali 2.0).
		Dali 2.0 -Application controllers and Input devices defined -Single-masters and multi-masters allowed -Event priorities defined -Separate addressing & grouping from control gear
		Note: Mixing Dali 1 and Dali 2.0 drivers can cause problems because the addressing and the command scope has changed!