ETV140-CC LED RGBW COLOR CHANGER

Description

RGBW Color Changer.

IP69K. Class I. IK08. Marine-grade, all aluminum construction. Anodized aluminum extrusion. PCS hardware. Silicone CCG® Controlled Compression Gasket. Safety glass lens; max static load, 3.3 tons (6,600 lbs) (according to DIN EN 60598-2-13). Luminaire can be driven over at low speed, without accelerating or turning, by vehicles with air-filled tires, at a weight up to 5.5 tons (11,000 lbs) per wheel. Factory-sealed termination chamber complete with cable gland and 3 ft of flexible PVC-free, gel-impregnated anti-wicking cable. Linear PMMA LED lens. Integral driver in thermally separated compartment. Factory-installed LED circuit board. LED board can be easily removed for upgrading. DMX interface. Luminaire is factory-sealed and does not need to be opened during installation.

The installation blockout to be ordered separately; blockouts can house between 1-4 luminaires.

Specify product with 7 Digit product code - Finish Color. Accessories, such as mounting, optical, and electrical, must be specified separately.

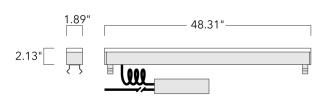
| Weight | 17.00 lb |
|-----------------------|---------------------------------------|
| Light distribution | symmetric linear, narrow beam [LN] |
| Light source | LED-128/64W - RGBW/4K |
| CRI | 80 |
| Power supply | electronic gear |
| LEDs | 128 |
| Rated input power | 67 W |
| Nominal Lumen (lm) | |
| LED Lumen | 51.2 |
| Total Lumen | 6560 |
| Tj | 85 |
| Delivered lumens (lm) | |
| LED Lumen | 35.5 |
| Total Lumen | 4546.9 |
| Та | 25 |

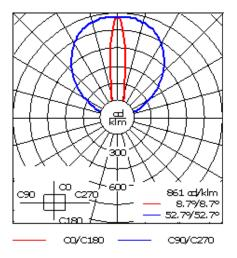
ETV140-CC LED RGBW COLOR CHANGER

we-ef

Example: XXX-XXXX-9004 (Black) + XXX-XXXX (Accessory 1)

ETV140-CC LED RGBW COLOR CHANGER





Specifications

Material description

Body Marine-grade all aluminium construction. Anodized aluminium extrusion.

Lens Safety glass lens

Colors

Gasket Silicone CCG® Controlled Compression Gasket
Fasteners PCS Polymer Coated Stainless Steel Hardware

Ingress protection IP69K - HIGHEST PROTECTION RATING AVAILABLE

Impact resistance IK08

Electrical description

Power supply Integral [ECG] electronic driver 120V-277V. DMX Dimmable.

Driver / Ballast Electronic converter with DMX interface

Power factor > 0.9

Additional information

| Lifetime | Ta=25°/40° L90B10 > 90000h |
|----------|--|
| Listings | ETL, UL-1598, CSA-C22.2#250.0. Suitable for Wet Locations. |

WE-EF LIGHTING USA, LLC

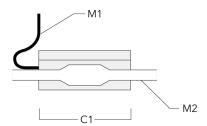


ETV140-CC LED RGBW COLOR CHANGER

Electrical Accessories

Sealable junction box

| Description | Part ID | C1 | M1 | M2 |
|-------------------------------|----------|------|--------|---------------|
| Sealable junction box SJB 130 | 185-1624 | 5.75 | Ø 0.39 | Ø 0.47 - 0.75 |



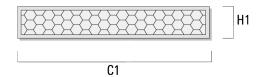


ETV140-CC LED RGBW COLOR CHANGER

Optical Accessories

Honeycomb louvre

| Description | Part ID | C1 | H1 |
|---------------|----------|-------|------|
| IW for ETV140 | 186-0296 | 47.16 | 1.18 |



ETV140-CC LED RGBW COLOR CHANGER


Mounting Accessories

Installation blockout, Type I

| Description | Part ID | Additional information | Α | C1 | D1 | D2 | Weight (lb) |
|-------------------------------|----------|--|------|------|------|------|-------------|
| BEV140-I-1/1227 (1 luminaire) | 186-0314 | Blockout Accessory Depth (C1) to 6.3". | 50.2 | 6.30 | 2.13 | 4.72 | 13.45 lbs |



BEV140-I-2/1227 (2 luminaires) 186-0315 Blockout Accessory Depth (C1) to 6.3". 98.58 6.30 2.13 4.72 25.79 lbs





ETV140-CC LED RGBW COLOR CHANGER

| Description | Part ID | Additional information | Α | C1 | D1 | D2 | Weight (lb) |
|--------------------------------|----------|--|--------|------|------|------|-------------|
| BEV140-I-3/1227 (3 luminaires) | 186-0316 | Blockout Accessory Depth (C1) to 6.3". | 146.97 | 6.30 | 2.13 | 4.72 | 38.36 lbs |



BEV140-I-4/1227 (4 luminaires) 186-0317 Blockout Accessory Depth (C1) to 6.3". 195.35 6.30 2.13 4.72 50.68





ETV140-CC LED RGBW COLOR CHANGER

Control

DMX Booster Box

| Description | Part ID |
|-----------------|----------|
| DMX Booster Box | 400-0474 |



DMX Controller

| Description | Part ID | Additional information |
|----------------|----------|--|
| DMX Controller | 400-0469 | IP20. DIN Rail system. Is designed for either live or stand-alone control. It features one DMX |
| | | universe, a USBconnection, 128k flash memory for storing stand-alone programs. |

ETV140-CC LED RGBW COLOR CHANGER

DMX Controller (smart)

| Description | Part ID | Additional information |
|------------------------|----------|---|
| DMX Controller (smart) | 400-0470 | IP20. The Touch Panel is an untutive abd easy-to use keypad or one DMX universe. It can store up to |
| | | 36 scences; alternatively, via |



DMX Plug and Socket

| Description | Part ID | |
|---------------------|----------|--|
| DMX Plug and Socket | 400-0479 | |







ETV140-CC LED RGBW COLOR CHANGER

DMX Termination Plug

| Description | Part ID | |
|----------------------|----------|--|
| DMX Termination Plug | 400-0475 | |



DMX Combination Cable

| Description | Part ID | |
|-----------------------|----------|--|
| DMX Combination Cable | 400-0480 | |

