FLC131 LED #2





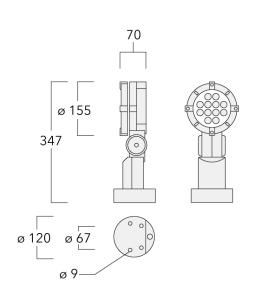
Description

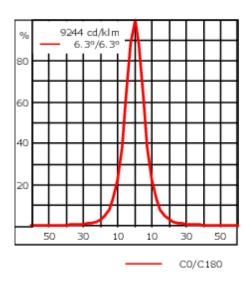
IP66, Class I. IK07. Marine-grade, die-cast aluminium alloy. 5CE superior corrosion protection + primer including PCS hardware. Silicone CCG® Controlled Compression Gasket. Safety glass lens. Integral EC electronic converter in thermally separated compartment. CAD-optimised optics for superior illumination and glare control. OLC® One LED Concept. Factory installed LED circuit board. The luminaire is factory- sealed and does not need to be opened during the installation. Optional 2200 K version available. To be specified at time of ordering.

Weight	2.50 kg
Light distribution	symmetric, very narrow beam [EE]
Light source	LED-12/24W - RGBW
CRI	20/80
Power supply	EC
LEDs	12
Rated input power	27 W
Nominal Lumen (lm)	
LED Lumen	144.6
Total Lumen	1735
Tj	85
Rated lumens (lm)	
LED Lumen	121.8
Total Lumen	1461.3
Та	25

FLC131 LED #2







Specifications Material description

Body Marine-grade, die-cast aluminium alloy

Lens Safety glass lens

Colours RAL9004 Signal black

RAL9006 White aluminium
RAL9007 Grey aluminium

Gasket Silicone CCG® Controlled Compression Gasket

Fasteners PCS Polymer Coated Stainless Steel Hardware (unpainted)

Ingress protection IP66
Impact resistance IK07

Corrosion resistance 5CE+Primer Windage 0.041 m²

Electrical description

Power supply 230V / 50 Hz

Driver / Ballast Integral EC electronic converter in thermally-separated compartment.

WE-EF LIGHTING Pty Ltd

FLC131 LED #2



Additional information

Lifetime	Ta=40° L90B10 > 90000h
Warranty	The product is supplied with 10-year warranty. Please refer to the LED Warranty Statement located on www.we-ef.com for further details.

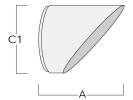
FLC131 LED #2



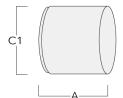
Optical Accessories

Glare shield

Description	Part ID A
are shield ES	146-0156 110



Snoot



FLC131 LED #2



Surface wash lens

Description	Part ID	C1
10-360	146-0419	110



Linear louvre

Description	Part ID	C1
Linear louvre IL	146-9055	110



FLC131 LED #2



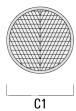
Linear spread lens

Description	Part ID	C1		
IO-180-FLC131-LED	146-0418	110		



Wallwash lens

escription Part ID
-WW-FLC131-LED 185-7029

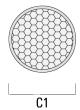


FLC131 LED #2



Honeycomb louvre

Description	Part ID	C1
IW-FLC131-LED	146-0625	110



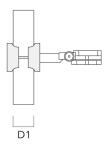
FLC131 LED #2



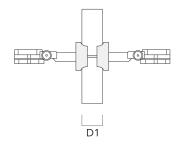
Mounting Accessories

Pipe clamp SP

Description	Part ID	D1	Weight (kg)	D
SP1-2/M8 Pole clamp, single (Ø	146-0246	76-89	1.20	76-89
76-89)				



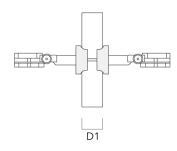
SP2-2/M8 Pole clamp, double (Ø	146-0247	38-60 1	38-66
38-60)			



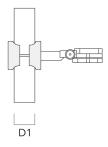
FLC131 LED #2



Description	Part ID	D1	Weight (kg)	D
SP2-2/M8 Pole clamp, double (Ø	146-0248	76-89	1.20	76-89
76-89)				



SP1-2/M8 Pole clamp, single (Ø	146-0245	38-60	1	38-66
38-60)				



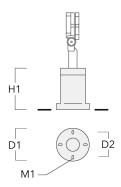
WE-EF LIGHTING Pty Ltd

FLC131 LED #2



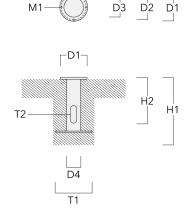
Short post EM

Description	Part ID	D1	D2	H1	M1	Weight (kg)
EM1-2/M8	146-0253	160	130	200	9	1.10



Planted root

Description	Part ID	D1	D2	D3	D4	H1	H2	M1	T1	T2	Weight (kg)
Planted root ESV4	300-0461-AP	150	130	60	89	400	350	8	200	50 x 100	3.85

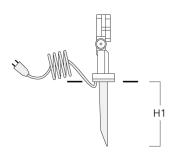


FLC131 LED #2



Ground spike EF

Description	Part ID	H1	Weight (kg)
Ground spike EF1-2/M8	146-0251	270	0.40



Junction box JB1

Description	Part ID	D1	D2	M1	Weight (kg)
JB1 Junction box	310-9000	135	67	9	1.6

