#### KTY234 LED - 1000 mm





#### **Description**

IP66, Class I. IK10. Marine-grade, all-aluminium construction. 5CE superior corrosion protection + primer including PCS hardware. Polycarbonate lens. Silicone CCG® Controlled Compression Gasket. Luminaire is factory-sealed and does not need to be opened during installation.

Integral EC electronic converter in thermally-separated compartment. Advanced thermal management protects LEDs while optimising lumens output. CAD-optimised optics for superior illumination and glare control.

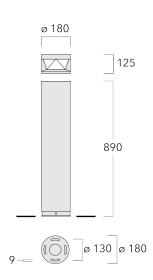
Two-sided light output versions for 360° symmetric distribution.

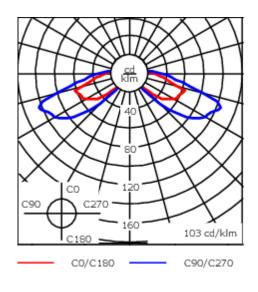
One-sided light output versions with 'rearward glow' feature. Ideal for pathway lighting applications. Luminaire spacing up to 5-8 m. Optional 2200 K version available. To be specified at time of ordering.

NA/ : 1 .	0.001
Weight	9.00 kg
Light distribution	symmetric distribution [C60]
Light source	LED-6/26W / 1400 mA - 3000 K
CRI	80
Power supply	EC
LEDs	6
Rated input power	29 W
Nominal Lumen (lm)	
LED Lumen	550
Total Lumen	3300
Tj	85
Rated lumens (lm)	
LED Lumen	175.9
Total Lumen	1055.3
Та	25

#### KTY234 LED - 1000 mm







# **Specifications Material description**

Body Marine-grade, all-aluminium construction

Lens Polycarbonate

Colours RAL9004 Signal black

RAL9006 White aluminium
RAL9007 Grey aluminium

Gasket Silicone CCG® Controlled Compression Gasket

Ingress protection IP66
Impact resistance IK10

Corrosion resistance 5CE+Primer

### **Electrical description**

Power supply 230V / 50 Hz

Driver / Ballast Integral EC electronic converter
Surge protection 10/10kV (SP10) available on request

### **Additional information**

Lifetime	Ta=40° L90B10 > 90000h
Warranty	The product is supplied with 10-year warranty. Please refer to the LED Warranty Statement located on www.we-ef.com for further details.

#### **WE-EF LIGHTING Pty Ltd**

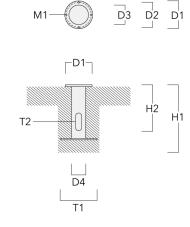
## KTY234 LED - 1000 mm



# **Mounting Accessories**

## **Planted root**

Description	Part ID	D1	D2	D3	D4	H1	H2	M1	T1	T2	Weight (kg)
Planted root ESV4	300-0461-AP	150	130	60	89	400	350	8	200	50 x 100	3.85



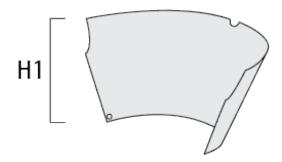
## KTY234 LED - 1000 mm



# **Optical Accessories**

# **Light shield**

Description	Part ID	H1	Weight (kg)
LS180 KTY (factory installed)	114-9185	66	0.02



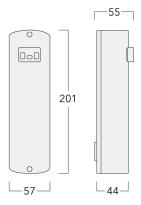
### KTY234 LED - 1000 mm



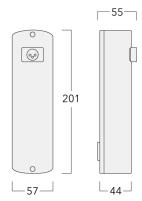
## **Control**

## **Eco Step Dim® Motion**

Description	Part ID
Eco Step Dim® Motion - Linked-	430-0030
Primary	



Eco Step Dim® Motion - Linked-Secondary 430-0031







Description	Part ID
Eco Step Dim® Motion - Stand-Alone	430-0037

